## SFY14 DATA SNAPSHOT OF DOMESTIC ABUSE, SEXUAL ABUSE AND SHELTER PROGRAMS



**Figure 1. Total Crime Victims Served** 

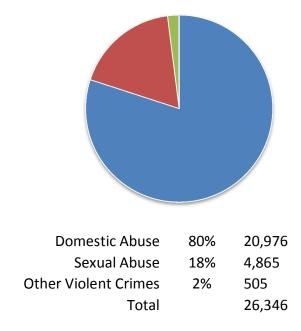
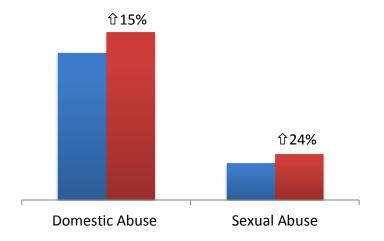


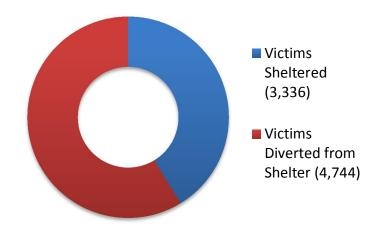
Figure 2. SFY13 vs. SFY14 Victims Served



**Table 1. Victims Sheltered and Shelter Nights** 

	Shelter	Safe Homes	Hotel Motel	Total
Victims Sheltered	2,729	106	501	3,336
Nights of Shelter	74,242	1,843	1,760	77,845

Figure 3. Victims Sheltered vs. Diverted



**Table 2. Diversion Services** 

3,602	Housing assessments
732	Assistance with rent of utilities
1,075	Other financial assistance
2,937	Problem solving and advocacy

Figure 4. SFY13 vs. SFY14 Shelter Vacancy Rates

