

Stephen A. Wooderson, Administrator Matthew Coulter, Chief Financial Officer



#### Who is IVRS?

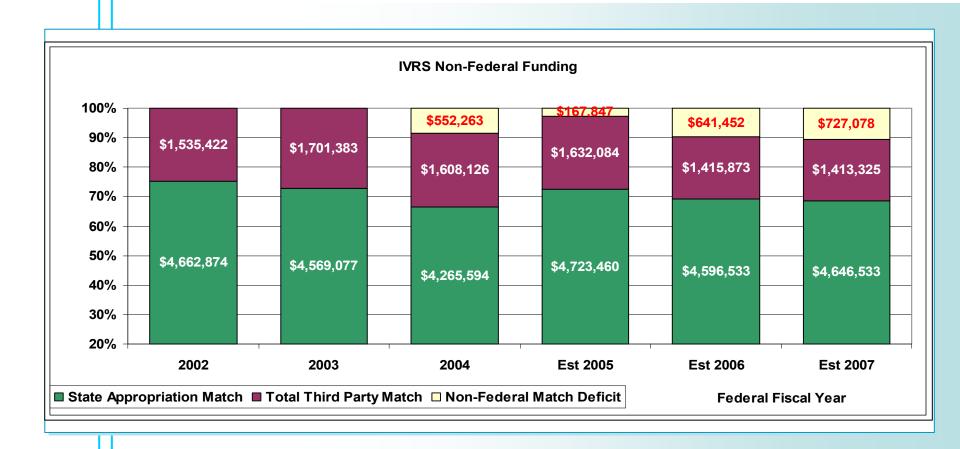
- A division of the Iowa Department of Education
- Two service bureaus; One administrative bureau:
  - Rehabilitation Services Bureau, Ms. Kenda Jochimsen, Chief
    - Vocational Rehabilitation (employment) program
  - Disability Determination Services Bureau, Mr. Tom Floren, Chief
    - Social Security disability benefits adjudication
  - Administrative Services Bureau, Mr. Keith Hyland, Chief
    - Division support services
- DDS is federally funded; not directly impacted by state appropriations
- RSB/ASB budget impacted by state appropriations



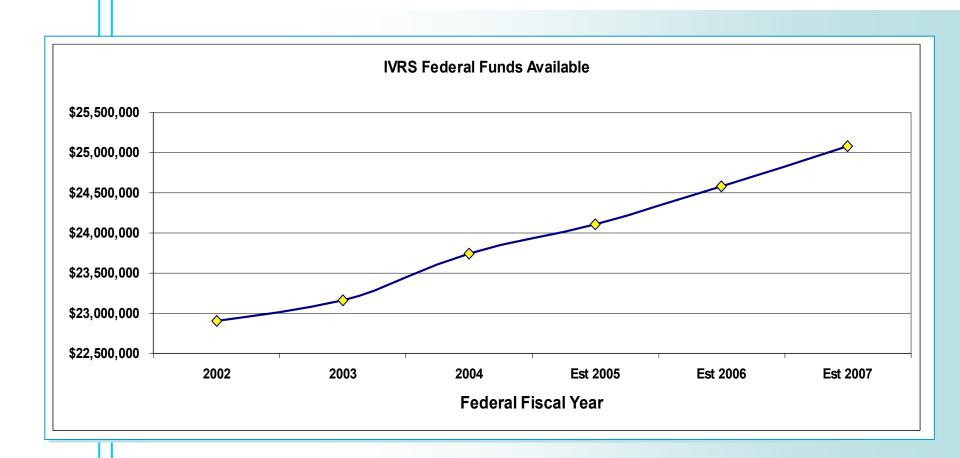
#### Questions to be answered

- What non-federal funds are required to match all federal dollars?
- How is IVRS spending the funds available?
- What actions are being taken to reduce the waiting lists?
- What is IVRS doing to operate efficiently and bring down the caseload?











- To earn all federal funds, IVRS must match at a ratio of ~20:80
- IVRS did not match/earn all federal dollars in FFY 2004
  - \$2,040,521 federal dollars were returned to the feds due to match shortage of \$552,263
    - Total loss: \$2,040,521 + 552,263 = **\$2,592,784**
  - Approximately 2,430 more lowans with disabilities could have been served if IVRS had earned all federal funds



- IVRS estimates in FFY 2005 we will be unable to match/earn all federal dollars:
  - We project a total match shortage of approximately \$170,000. This would earn an additional \$800,000
    - Total loss \$170,000 + 630,000 = **\$800,000**
  - Approximately 730 additional lowans with disabilities could be served if IVRS earned all federal funds
  - FFY 2005 shortage is HELPED by a <u>one-time</u> appropriation of \$303,632 to renovate the Parker Building in Des Moines

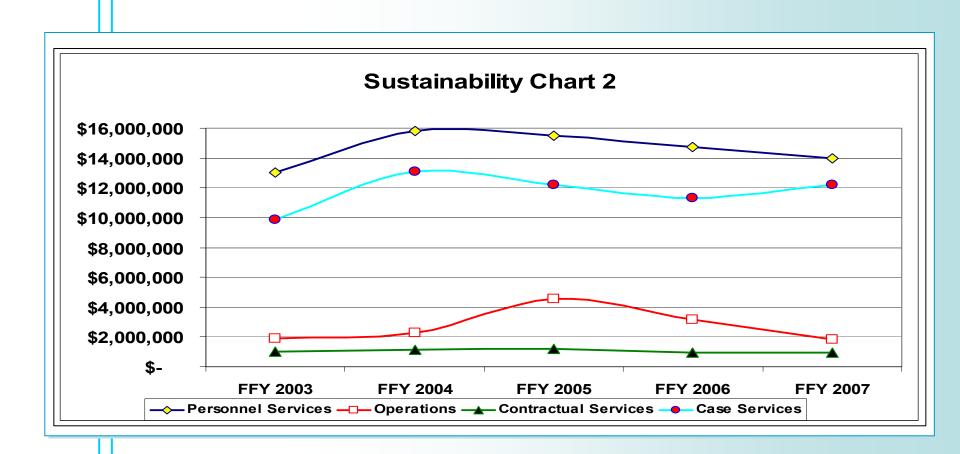


- IVRS estimates in FFY 2006 we will be unable to match/earn all federal dollars:
  - We project a total match shortage of approximately \$640,000. This would earn an additional \$2,360,000
    - Total loss \$640,000 + 2,360,000 = **\$3,000,000**
  - Approximately 2,650 additional lowans with disabilities could be served if IVRS earned all federal funds



- FFY 2004: IVRS turned back \$2,040,521 to the feds due to match shortage of \$552,263
- FFY 2005: IVRS projects \$170,000 non-federal match shortage
- FFY 2006: IVRS projects \$640,000 non-federal match shortage
- FYI Federal funds are increasing at approximately 2% per year
- Approximately 25% of our non-federal match requirement is coming from third party sources (state agencies, schools, counties)
  - Iowa has the highest % of third party match of any state of comparable size
  - Iowa has the 5<sup>th</sup> highest % of any VR agency (CA, AL, IL, MI)







- First priority is to serve maximum possible lowans with disabilities
  - •Approximately 130 counselors serve approximately 14,000 lowans with disabilities, in addition to managing a waiting list of another 2,750
  - Annual average expenditure is approximately \$1,100 per client



- Two additional "big ticket" expenditures during FFY 2005:
  - lowa Rehabilitation Services System;
    - Replaces aging mainframe case management system
  - Renovation to the Parker Building;
    - Will consolidate IVRS staff into one building so other state agencies can occupy vacant space



- Cost savings activities:
  - Span of control has increased from 1: 12 in SFY 2002 to 1: 14
  - Redefined support roles to more accurately utilize skills of the VR Counselor
  - Reduced network connectivity costs by \$120,000 per year since January of 2003
  - IVRS sustainability model helps our ability to react to increase/decrease in revenues and project future expenditures



# What actions are being taken to reduce the waiting lists?

- IVRS maintains 3 waiting lists
  - Most Significantly Disabled (MSD)
  - Significantly Disabled (SD)
  - Non-significantly Disabled
- By federal mandate, all eligible lowans with disabilities that are classified as MSD must be served before any persons classified as SD can be served
- All eligible lowans with disabilities that are classified as SD must be served before any persons that are classified as Non-significantly Disabled



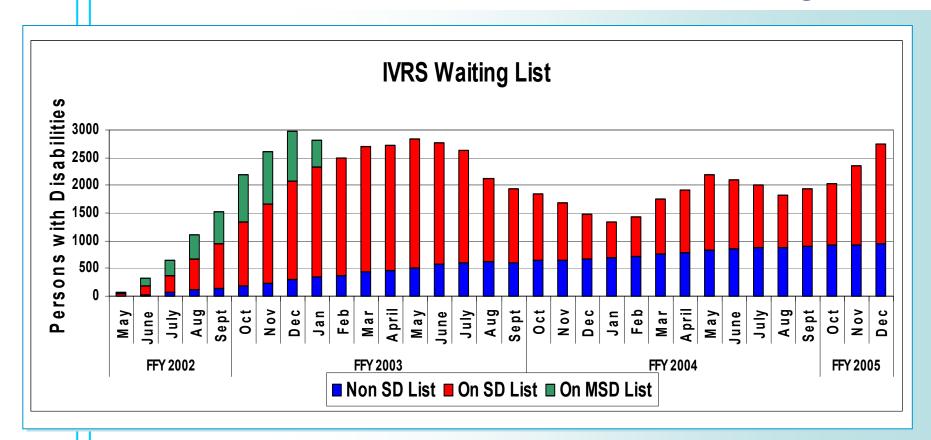
# What actions are being taken to reduce the waiting lists?

- IVRS does not <u>control</u> the waiting list; we only control the number of persons being moved off the waiting list into active service
- Waiting lists were imposed in May 2002
- All MSD are being served upon referral as of February of 2003
- The SD list currently contains about 1800 lowans with disabilities
- The Non-significantly Disabled waiting list currently contains about 950 persons; no individuals have been taken off this list since its implementation

Even if fully matched, we expect there would still be a waiting list for the Non-significantly Disabled

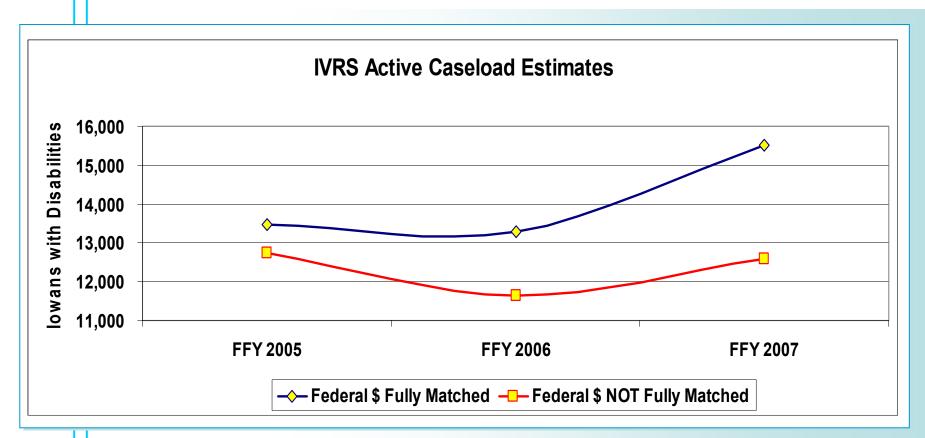


# What Actions are being taken to reduce the waiting lists?





# What Actions are being taken to reduce the waiting lists?





# What is IVRS doing to operate efficiently and bring down the caseload?

- IVRS has built and is constantly testing our sustainability model:
  - Factors in all sources of revenues and projections for expenditures
    - Allows for adjustments to more than 2 dozen variables
    - Is reviewed monthly by Administrator, CFO and Budget Team
  - Based upon sustainability model, each month a decision is made as to how many persons are released off the waiting list



#### Return on investment

- IVRS put 2113 persons into competitive employment in FFY 2004
- In the first year these lowans will earn \$34,400,000
- The State of Iowa will save almost \$1m in public assistance the first year
- The return in earnings on each \$100 spent is \$251



### Thank You

- **■** Final Summary:
  - IVRS is short \$170,000 in match funds for FFY 2005
  - IVRS projects being short \$640,000 in match funds for FFY 2006

