## **Iowa Department of Corrections** (DOC)

## CORRECTIONS 101

Presentation to

# Justice Appropriations Subcommittee

29 January 2003

## Names and Numbers You Need to Know

| John Baldwin, Interim Director                             | 242-5704 |
|------------------------------------------------------------|----------|
| Jeanette Bucklew, Deputy Director, Western Region          | 242-5713 |
| Larry Brimeyer, Deputy Director, Eastern Region(319)       | 730-1165 |
| Lowell Brandt, Assistant Director, Offender Services (319) | 626-4247 |
| Roger Baysden, Deputy Director, Prison Industries          | 242-5705 |
| Michael Savala, Assistant Director, Legal and Policy       | 242-5715 |
| Mary Chavez, Legislative Liaison                           | 242-5714 |

When you really need to find somebody:

Terry Boehlje...... 242-5708

Fay Olson..... 242-5712

Visit our website: www.doc.state.ia.us

The Board of Corrections approves policy for the Department of Corrections. The Board of Corrections meets monthly.

#### **Board of Corrections Members**

Suellen Overton, Chair

(Council Bluffs)

Frances V. Colston, Vice Chair

(West Des Moines)

**Arthur Neu** 

(Carroll)

**Don Tietz** 

(Algona)

**Haywood Belle** 

(Iowa City)

**Robyn Mills** 

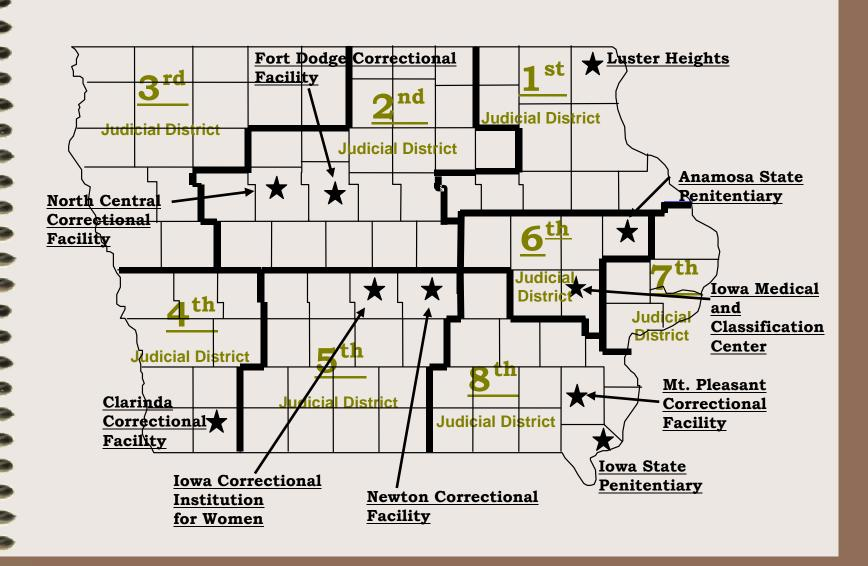
(Johnston)

Walter Reed, Jr.

(Waterloo)

- The Department was created on October 1, 1983.
- Prior to 1983, Corrections was a division within the Department of Social Services (now Human Services).
- In January 1998, the Department abandoned its organizational structure that included a Division of Community Corrections and a Division of Institutions in favor of two regional operations, East and West. Under the regional structure, institutions and community corrections in the respective regions, fall under the oversight of a single Regional Deputy Director, thereby creating a seamless process for offenders to move through.
- The Department operates 9 institutions in Iowa and contracts 8 Community-Based Corrections programs that serve every county in the state.

## Iowa Department of Corrections' Institutions and Community-Based Corrections Districts



## The Department's main responsibilities include:

- Prisons and oversight of Community-Based Corrections programs:
  - Parole
  - Probation
  - Work Release
  - Residential Facilities
  - Pretrial
  - Presentence Investigations

The Code of Iowa specifies that the Department and Community-Based Corrections programs provide the following.

- Education
- Day Programming
- Electronic Monitoring
- Pretrial Release
- Presentence Investigation
- Jail Inspections
- Iowa Prison Industries and Prison Farms
- OWI Offenders
- Violators Program
- Interstate Compact

### **Federal Court Orders:**

- Consent decree which deals with Ft. Madison and the conditions of special need offenders.
- All other consent orders have been resolved.
- Today, there are over 300 various lawsuits pending against DOC.
- The court looks at issues involving the 8<sup>th</sup> and 14<sup>th</sup> Amendments (the 8<sup>th</sup> relates to CRUEL AND UNUSUAL PUNISHMENT and the 14<sup>th</sup> relates to DUE PROCESS. Basically, the court looks at issues of condition and confinement:

1) Health care

6) Food

2) Mental health

7) Exercise

3) Interact with others

8) Treatment programs

4) Religion

9) Discipline and movement

5) Housing and Overcrowding (120% - 130% of capacity)

## **Impact of Budget Cuts at Staffing Levels**

| Institutions                     |                 |
|----------------------------------|-----------------|
| Beginning FY 2002 Budgeted Staff | 3,116.22        |
| Adjusted FY 2002 Budgeted Staff  | 3,033.35        |
| Beginning FY 2003 Budgeted Staff | 3,026.06        |
| Staff Employed July 1, 2002      | <u>2,812.50</u> |
| Net Reduction from FY 2002       | (303.72*)       |

| <b>Community-Based Corrections</b> |                 |
|------------------------------------|-----------------|
| Beginning FY 2002 Budgeted Staff   | 1,117.20        |
| Adjusted FY 2002 Budgeted Staff    | 1,094,87        |
| Beginning FY 2003 Budgeted Staff   | 1,111.86        |
| Staff Employed July 1, 2002        | <u>1,044.87</u> |
| Net Reduction from FY 2002         | (72.33)         |

<sup>\* 35%</sup> of these positions were Correctional Officers.

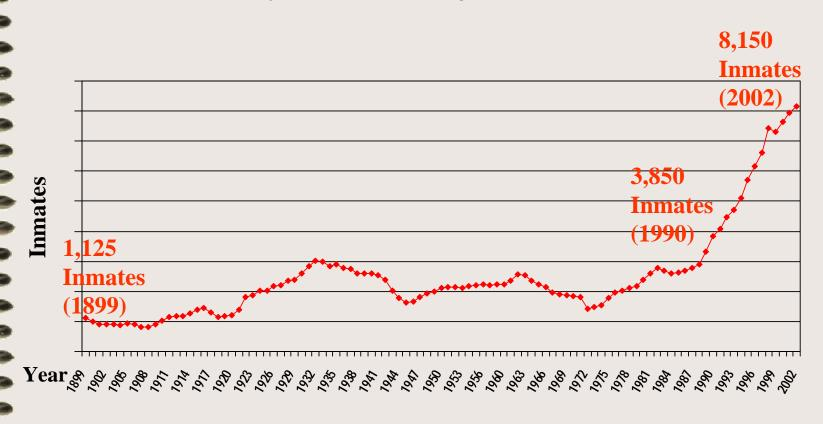
## **Impact of Budget Cuts on Treatment Programs**

- Virtually every treatment program in the institutions and Community-Based Corrections has been reduced.
- Treatment programs reduced or virtually eliminated include:
  - ✓ Education
  - ✓ Sex Offender
  - ✓ Substance Abuse
  - ✓ Counseling
  - ✓ Mental Health

- ✓ Criminal Thinking
- ✓ Domestic Violence
- ✓ Youthful Offenders
- ✓ OWI Treatment
- ✓ Anger Management

## **A** Century of Iowa Inmates

The Corrections system has been a growth area since 1987/88.



→ Inmate Population

## Iowa operates 9 prisons located at:

- Fort Madison Iowa State Penitentiary
- Anamosa State Penitentiary
- Oakdale Iowa Medical and Classification Center
- Mt. Pleasant Correctional Facility
- Newton Correctional Facility
- Rockwell City North Central Correctional Facility
- Clarinda Correctional Facility
- Mitchellville Iowa Correctional Inst. for Women
- Fort Dodge Correctional Facility

- On January 21, 2003, there were 2,844 staff employed in the prisons.
- The top 5 personnel classes in the institutions are:
  - Correctional Officer 1,611.00
  - Correctional Counselor 146.00
  - Registered Nurse 105.00
  - Correctional Food Service Coord. 102.00
  - Correctional Trades Leader 85.00
- The prisons are open 24 hours a day, every day.
- It takes over 5 staff to cover one, 24-hour a day, seven day a week post or job assignment.

- 1. The prisons are funded for 7,600 inmates.
- 2. What is the most "popular" crime what are the "top 10"?

Prohibited Acts/Controlled, Counterfeit, Simulated Substances (902 inmates - 10 year sentence)

Prohibited Acts/Controlled, Counterfeit, Simulated Substances (471 inmates - 25 year sentence)

Burglary – 3rd (393 inmates - 5 year sentence)

Robbery – 2nd (372 inmates - 10 year sentence)

Murder – 1st (365 inmates - life)

Sex Abuse – 3rd (349 inmates - 10 year sentence)

Theft – 1st (308 inmates - 10 year sentence)

Forgery (301 inmates - 5 year sentence)

OWI - 3rd (270 inmates – 5 year sentence)

Theft - 2nd (268 inmates – 5 year sentence)

3. What is the most common problem identified by inmates/offenders?

Substance abuse issues

4. The Department of Corrections has always been frugal. Only 3 states spend less per citizen on corrections than Iowa does.



## **Per Capita Corrections Spending**

| Rank              | <b>Spending</b> |
|-------------------|-----------------|
| 45. South Dakota  | \$61.04         |
| 46. Missouri      | \$59.43         |
| 47. Montana       | \$58.63         |
| 48. Iowa          | \$54.03         |
| 49. Mississippi   | \$40.15         |
| 50. North Dakota  | \$38.29         |
| 51. West Virginia | \$32.27         |

**U.S.** Average = \$114.83

## Fastest Growing State Prison Systems 1999-2000

## **Top Five States**

| 1. | Idaho | 14.1% |
|----|-------|-------|
| _  |       | 1     |

2. N. Dakota 14.1%

3. Mississippi 10.9%

4. Vermont 10.5%

5. Iowa 10.0%

U.S. Department of Justice, Bureau of Justice Statistics

## What are the characteristics of an "average" inmate?

#### Race Breakdown

| White            | 5,917 |
|------------------|-------|
| African American | 1,852 |
| Native American  | 130   |
| Asian            | 66    |
| Hispanic         | 409   |
| Other            | 22    |
| Unknown          | 2     |

#### Average Age is 34

#### Sentences (Years)

| bentences (Tears) |       |
|-------------------|-------|
| < 2 year          | 33    |
| 2 to < 5 years    | 510   |
| 5 to < 10 years   | 2,154 |
| 10 to < 15 years  | 2,761 |
| 15 to < 20 years  | 292   |
| 20 to < 25 years  | 48    |
| 25 to < 50 years  | 1,416 |
| 50+ years         | 781   |
| Unknown           | 403   |

#### **Education Level – Average Education is 11.6**

#### Iowa Adult Commitment

| Com | imitments |
|-----|-----------|
| 1 - | 5,876     |
| 2 - | 1,605     |
| 3 - | 596       |
| 4 - | 217       |
| 5 - | 71        |
| 6 - | 19        |
| 7 - | 9         |
| 8 - | 4         |
| 9 - | 13        |

| * Inmates with                  |       |  |
|---------------------------------|-------|--|
| Life Sentences                  | 548   |  |
| Mandatory Minimum               | 1,802 |  |
| Person Crimes                   | 3,911 |  |
| Non/Person Crimes               | 3,134 |  |
| Chemical Crimes                 | 2,574 |  |
| * May not add to total inmates. |       |  |

#### **Average Reading Level – 9.6**

#### **No. of Sentences Per Inmate**

| 0 - | 379   | 5 - 215 |
|-----|-------|---------|
| 1 - | 3,862 | 6 - 92  |
| 2 - | 2,282 | 7 - 62  |
| 3 - | 966   | 8 - 27  |
| 4 - | 459   | 9+ 54   |

## **Institution Capacity / Security Type**

| Iowa State Penitentiary             | Capacity<br>921 | Security Type  Max. – 589  Med. – 52 (John Bennett)  Min. – 180 (Farms 1 & 3) |
|-------------------------------------|-----------------|-------------------------------------------------------------------------------|
| Anamosa State Penitentiary          | 984             | Med. – 913<br>Min. – 71 (Luster Heights)                                      |
| Iowa Medical and Clas. Center       | 504             | Med. – 504                                                                    |
| Mt. Pleasant Correctional Facility  | 875             | Med. – 875                                                                    |
| Newton Correctional Facility        | 928             | Med. – 762<br>Min. – 166 (CRC)                                                |
| North Central Correctional Facility | 245             | Min. – 245                                                                    |
| Clarinda Correctional Facility      | 750             | Med. – 750                                                                    |
| Iowa Correctional Inst. for Women   | 443             | Min. – 443                                                                    |
| Fort Dodge Correctional Facility    | <u>1,162</u>    | Med. – 1162                                                                   |
| Total Capacity                      | 6,812           |                                                                               |

## **Recent Prison Construction**

| Clarinda      | 750 Beds – Men – GP                           | 4/1996            |
|---------------|-----------------------------------------------|-------------------|
| Newton        | 750 Beds – Men – GP                           | 7/1997            |
| Fort Dodge    | 750 Beds – Men – GP<br>400 Beds – Men – GP    | 7/1998<br>2/2000  |
| Mt. Pleasant  | 100 Beds – Women<br>Special Needs             | 4/1999            |
| Mitchellville | 184 Beds – Women – GP<br>48 Beds – Women – GP | 4/2000<br>11/2000 |
| Ft. Madison   | 200 Beds – Men Special Needs                  | 9/2002            |
| Oakdale       | 170 Beds – Men Special Needs                  | 9/2005            |

GP = General Population

#### Institutions have 3 main **CUSTODY CLASSIFICATIONS** for inmates:

- Maximum custody
- Medium custody
- Minimum custody

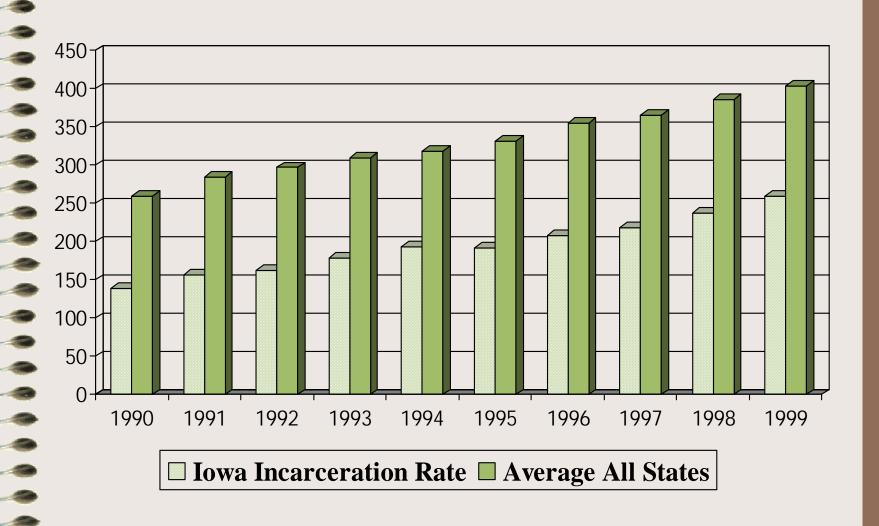
#### The institutions have the following **BEDS** by classification level:

- Maximum custody 589
- Medium custody 5,118
- Minimum custody 1,105

#### The institutions have the following **INMATES** by classification level:

- Maximum custody 923
- Medium custody 4,962
- Minimum custody 1,674
- Not Classified 820

## **Inmates Per 100,000 Population**



• Iowa operates 8 Community-Based Corrections Districts with headquarters located in:

Waterloo – 1<sup>st</sup> District
Ames – 2<sup>nd</sup> District
Sioux City – 3<sup>rd</sup> District
Council Bluffs – 4<sup>th</sup> District
Des Moines – 5<sup>th</sup> District
Cedar Rapids – 6<sup>th</sup> District
Davenport – 7<sup>th</sup> District
Fairfield/Ottumwa – 8<sup>th</sup> District

• By Code of Iowa, Community-Based Districts and Judicial Districts are identical.

• The 23 residential facilities located in the following facilities are open 24 hours a day.

#### **1st District**

West Union Residential Facility
Dubuque Residential Facility
Waterloo Residential Correctional Facility
Waterloo Work Release

#### **2nd Judicial District**

Curt Forbes Residential Center, Ames Fort Dodge Residential Facility Marshalltown Residential Facility Beje Clark Residential Center, Mason City

#### **3rd Judicial District**

Residential Treatment Facility, Sioux City Residential Treatment Facility, Sheldon

#### 4th Judicial District

Council Bluffs Residential Facility
Council Bluffs Women's Residential Facility

#### 5th District

Fort Des Moines Work Release Fort Des Moines Residential Facility Fort Des Moines OWI Correctional Center Des Moines Women's Residential Facility (all Des Moines)

#### **6th Judicial District**

Hope House (John Stratton Center), Coralville Gerald R. Hinzman Center, Cedar Rapids Lary A Nelson Center, Cedar Rapids

#### 7th Judicial District

Work Release Center, Davenport Residential Corrections Facility, Davenport

#### 8th Judicial District

Ottumwa Residential Facility Burlington Residential Facility

- On January 21, 2003, there were 1,109.07 staff employed by the CBC Districts.
- The top 5 personnel classes in the Districts are:
  - Probation/Parole Officer 436.00
  - Residential Officer 258.00
  - Secretary 117.00
  - Probation/Parole Supervisor 42.00
  - Treatment Coordinator 28.00
- Residential bed capacity is 1,404.

- The number of offenders under supervision is 26,685 (1-21-2003).
- The FY 2003 CBC budget, G.F. only, is \$55,228,889 (includes supplemental).
- The local income for Community-Based Corrections is \$14,140,042.

## **Criminal Justice Relationships**

Code of Iowa 904: Department of Corrections primary role – managing institutions and contracting with Community-Based Corrections.

Code of Iowa 904A: Board of Parole primary role of determining release from institutions.

Code of Iowa 905: Community-Based
Corrections: primary role of managing pre
and post institutional services for offenders.

Code of Iowa 901B: Corrections Continuum

## It's All About Risk!

**Prisons** address risk management through:

• Classification of supervision levels: Maximum, medium, and minimum in the institutions.

Community-Based Corrections address risk management through:

• Intensive, high normal, low normal, minimum, and administrative.

We address risk reduction through treatment interventions:

• Education, mental health, substance abuse, sex offender, criminal thinking, domestic violence, anger management, victim impact, youthful offender and day programs.

## **Did You Know?**

The Courts control who gets sent to prison and the Board of Parole control who gets released. The DOC does not have the ability to control its population without the intervention of those two entities.

Prison population on June 30, 1990 = 3,842

Prison population on January 21, 2003 = 8,403

CBC population on June 30, 1990 = 17,716

CBC population on January 21, 2003 = 26,685

### **Corrections Continuum**

|                                         |                               | Total Offenders Served |                  |
|-----------------------------------------|-------------------------------|------------------------|------------------|
| Level                                   | Program                       | FY 02                  | FY 03 (July-Dec) |
|                                         |                               |                        |                  |
| 5 - Full-Term Incarceration             | Prison                        | 13285                  | 10989            |
|                                         | Jail over 30 days             | N/A                    | N/A              |
| 4 - Short-Term Incarceration            | Violators' Program            | 411                    | 328              |
| 3 - Quasi-Incarceration                 | Residential Facilities        | 5,558                  | 3,364            |
| 2A - Intensive Supervision Programs     | Intensive Supervision Program | 3,305                  | 2366             |
|                                         | Youthful Offender Program     | 272                    | 224              |
|                                         | Drug Court                    | 159                    | 227              |
|                                         | Day Reporting - Sup by RF     | 216                    | 121              |
|                                         | RF                            | 69                     | 36               |
| Sub-Total: # Served Intensive Services  |                               | 4,021                  | 2974             |
| Sub-Total: % Served Intensive Services  |                               | 7%                     | 7%               |
| 2B - Regular Supervision                | Probation                     | 27,030                 | (3) 20,684       |
|                                         | Parole                        | 4,151                  | (3) 3,414        |
|                                         | Pre-Trial Release             | 5,753                  | (3) 3,102        |
|                                         | Offier (1)                    | 240                    | 95               |
| Sub-Total: # Served Regular Supervision |                               | 37,174                 | 27,295           |
| Sub-Total: % Served Regular Supervision |                               | 66%                    | 67%              |
| 2C - Community Corrections Monitored    | Low Risk Probation            | 9,593                  | 6,869            |
| Sub-Total: # Monitored Served           |                               | 9,593                  | 6,869            |
| Sub-Total: % Monitored Served           |                               | 17%                    | 17%              |
| 1 - Self-Monitored                      | Fines                         | N/A                    | N/A              |
| Total Served - Prison                   |                               | 13,285                 | 10,989           |
| Total Served - Violators Program        |                               | 411                    | 328              |
| Total Served - CBC                      |                               | 56,346                 | 40,502           |
| Total Offenders Served - DOC            |                               | 70,046                 | 51,641           |

<sup>(1)</sup> Includes Federal Home Confinement, OWI Pre-Placement, Community Supervision 902.3A, No correctional Supervision Status (offenders who have not been sentenced but the court placed them in Drug Court or Youthful Offender Program or Intensive Supervision for Sex Offenders), OWI Pre-placements supervised by a residential facility.

<sup>(2)</sup> Offenders Served - defined - FY 02 = Active offender counts as of 7/01/01 plus new admissions from 7/1/01 through 6/30/02. FY 03 = Active offender counts as of 7/01/02 plus new admissions from 7/1/02 through 12/31/02

<sup>(3)</sup> Probation, Parole and Pretrial numbers are not representative of actual served as additional offenders for these categories are counted in Level 2A and 2C.

#### **Near Term Issues**

- 1. Sentencing options
- 2. Budget issues
- 3. Mental health
- 4. Substance abuse
- 5. CBC and Institution Program Improvements
- 6. Capital construction major maintenance
- 7. Data sharing and research
- 8. Offender Reentry Transition/Pre-release
- 9. Prison overcrowding
- 10. Medical Concerns Hepatitis C, soaring pharmaceuticals costs, aging inmate population, nursing shortage, HIPAA

## **Direct Variable Cost**

• The cost of adding one more offender to either a Community-Based Corrections caseload or an institution inmate count.

- Prison \$12.00 per day

- Residential \$12.06 per day

- Work Release \$15.47 per day

- OWI \$23.43 per day

- The concept of direct variable cost and per diem can be confusing.
  - Direct variable cost is a operational number.
  - Per diem is an accounting number.

#### DOC would like to thank the following Legislative people.

Legislators (Chairs)

**Bob Carr** 

Gary Baugher

Lyle Krewson

Gene Fraise

Clay Speer

Gary Sherzan

Gene Maddox

Teresa Garman

Lance Horbach

**David Miller** 

Charles "Doc" Miller

Caucus Staff

Margaret Thomson

Robyn Mills

Debbie O'Leary

Michael Savala

Ann McCarthy

Tom Patterson

Julie Simon

Kellie Paschke

**Ed Conlow** 

Mark Brandsgard

Mary O. Fleckenstein

Kathy Wood

Gary Parker

Tim Dunbar

Daren Jacques

Legislative Service

Bureau

Mary Carr

Mark Johnson

Joe McEniry

Mike Kuehn

Leslie Hickey

Ed Cook

Legislative Fiscal

<u>Bureau</u>

Deb Westvold

Dwayne Ferguson

Beth Lenstra (twice)

Jon Neiderbach