

Serving the Iowa Legislature

Fiscal Services Division

December 5, 2023

Inside This Fiscal Research Brief

Summary

This *Fiscal Research Brief* provides an overview of county finances in Iowa, including descriptions of revenue sources, a comparison of revenue and expenditures from FY 2013 through FY 2023, and county fund balances after FY 2023.

<u>Affected Agencies</u> Local county governments

Iowa Code Authority

Iowa Code chapter 331

Prepared by:

Eric Richardson Iowa Legislative Services Agency State Capitol Des Moines, Iowa 50319 515.281.6767 eric.richardson@legis.iowa.gov

County Finances

Table of Contents

Background	.p. 2
Sources of Revenue	.p. 3
Statewide Revenues	p. 7
Statewide Expenditures	.p. 8
County Fund Balances	.p. 9
Conclusion	.p. 10
Additional Information	.p. 10
Appendices	.p. 11

Graphics Table of Contents

County Sources of Revenuep. 3
Statewide County Revenue by Sourcep. 8
Statewide County Expenditures by Sourcep. 9
Statewide County Fund Balancesp. 9
County Fund Balances Compared to Revenuep. 10

Background

The lowa Constitution was amended in 1978 to grant "home rule power and authority, not inconsistent with the laws of the General Assembly, to determine their local affairs and government, except that they shall not have power to levy any tax unless expressly authorized by the general assembly If the power or authority of a county conflicts with the power and authority of a municipal corporation, the power and authority exercised by a municipal corporation shall prevail within its jurisdiction." As a result, county governments may do anything not expressly prohibited by State law, with the exception that they may levy only those taxes expressly authorized by State law (lowa Constitution, Article III, section 39A).

The general powers, duties, and limitations of county government are specified in Iowa Code chapter <u>331</u>, subchapter III.

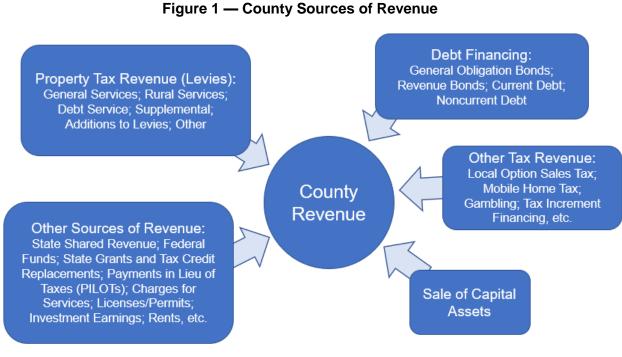
The government of each county is overseen by a locally elected county board of supervisors. The duties of the boards regarding county finances are specified in Iowa Code chapter <u>331</u>, Division IV. Among those duties are the establishment of an annual budget, certification of taxes, and appropriation of funds to county officers and departments.

Requirements for the budget, including public notice and hearing, are specified in Iowa Code section <u>331.434</u>. Once adopted by the county board, the budget must be certified to the county auditor by March 31 and then filed with the State Appeal Board. A county cannot levy or collect a tax greater than that adopted by the county board.

Counties are required to prepare annual financial reports on a Generally Accepted Accounting Principles (GAAP) basis and file the reports with the Department of Management and the Auditor of State by December 1 (Iowa Code section <u>331.403</u>). Four counties (Black Hawk, Cerro Gordo, Scott, and Woodbury) budget on an accrual basis and file only GAAP-basis financial reports. The remaining counties budget on a cash basis and file both GAAP-basis and cash-basis financial reports with the State.

This *Fiscal Research Brief* details the sources of county revenue along with data illustrating how county revenue and expenditures have changed between 2013 and 2023. This *Fiscal Research Brief* primarily reviews data for the 10 years prior to and including 2023, and reflects laws in effect during this period. Newly enacted laws that are effective after 2023, including 2023 lowa Acts, <u>House File 718</u> (Property Tax, Assessments, and Bond Elections Act), are noted where appropriate; however, are not fully reflected while detailing current sources of county revenues and expenditures.

Sources of Revenue



Source: Legislative Services Agency

Property Tax Levies

Basic Levies. Counties in Iowa are authorized under Iowa Code section <u>331.423</u> to certify property taxes under two basic levies. The General Services Levy funds general county services and is levied on all taxable property within the county. It is limited to \$3.50 per \$1,000 of assessed value.

The Rural Services Levy is levied on all taxable property not within incorporated areas of the county. The levy funds services primarily intended to benefit those residing in the unincorporated areas taxed under the levy. The rural services levy is limited to \$3.95 per \$1,000 of assessed value.

Debt Service Levy. Counties are also authorized under Iowa Code section <u>331.422</u> to collect property taxes through a Debt Service Levy on all taxable property within the county sufficient to cover the costs of servicing county debt obligations.

Supplemental Levies. Counties may also certify supplemental levies under Iowa Code section <u>331.424</u> if the basic levies are insufficient to meet the county's needs for certain general county or rural county services. A Supplemental Levy for general county services may be certified in an amount sufficient to pay county obligations for the following:

- Specified costs for county residents who are receiving care at certain facilities, including a State mental health institute or other public or private facility or service, the Board of Regents' special schools, and the University of Iowa Hospitals and Clinics' Center for Disabilities and Development.
- Foster care and related services under court order to a child under the jurisdiction of the juvenile court.

- Elections and voter registration.
- Employer costs related to unemployment compensation, the Iowa Public Employees' Retirement System (IPERS), and federal Social Security for salaries associated with general county services.
- Tort liability insurance, property insurance, and any other insurance necessary, as well as costs related to a self-insurance program or local government risk pool.
- Maintenance and operations of the courts, court-ordered costs of conciliation procedures, and establishment and maintenance of a joint county indigent defense fund.
- Maintenance and operation of a local emergency management agency.

A supplemental levy for rural county services may be certified in an amount sufficient to pay county obligations for the following:

- Employer costs related to unemployment compensation, IPERS, and federal Social Security for salaries associated with rural county services.
- An aviation authority under Iowa Code chapter <u>330A</u>.

Other Levies. Counties may certify a levy under Iowa Code section <u>331.424B</u>, not to exceed \$0.675 per \$1,000 of assessed value on all taxable property in the county, to repair and maintain cemeteries and to pay expenses of a board or cemetery commission related to pioneer cemeteries under Iowa Code section <u>331.325</u>.

A county that provides fire protection or emergency medical service to a township may certify a levy not to exceed \$0.405 per \$1,000 of assessed value within the township as authorized in Iowa Code section <u>359.43</u>.

Additions to Levies. Under Iowa Code section <u>331.426</u>, counties may certify additions to levies if unusual circumstances create a need for additional tax revenue in excess of the amount that can be generated from the basic and supplemental levies. The levy must first be submitted at a special levy election and receive a favorable majority of the votes cast. To be considered, the unusual circumstances must be one or more of the following:

- An unusual increase in population as determined by the preceding federal census.
- A natural disaster or other emergency.
- Unusual problems relating to major new functions required by State law.
- Unusual staffing problems.
- Unusual need for additional moneys to permit continuance of a program that provides substantial benefit to county residents.
- Unusual need for a new program that will provide substantial benefit to county residents.
- A reduced or unusually low growth rate in the property tax base of the county.

Property tax levies will be affected by 2023 Iowa Acts, <u>House File 718</u> (Property Tax, Assessments, and Bond Elections Act), which is expected to reduce property taxes through a consolidation of existing county functions that are currently financed through a combination of general county services, rural county services, and additions to general/rural county services levies. Beginning in FY 2025, a limit on the maximum property tax dollars raised in a budget year will reduce statewide county and city property tax revenue.

Other Tax Revenue

Taxes. In addition to general property taxes, counties are authorized to collect (or receive) a variety of other tax revenue, including:

- Mobile home taxes under Iowa Code chapter <u>435</u>.
- Voter-approved local taxes, such as a hotel/motel tax, E911 surcharge, local option sales and services tax or vehicle tax, and emergency medical services tax.
- A portion of the gambling and sports wagering taxes from pari-mutuel wagering, excursion boats, and casinos located in the county pursuant to the distribution formulas in Iowa Code sections <u>99D.15</u> and <u>99F.11</u>.
- Revenue from tax increment financing under Iowa Code section <u>403.19</u>.
- Utility replacement excise tax, established in Iowa Code chapter <u>437A</u>.
- Taxes collected on behalf of and passed through to other governments under Iowa Code section <u>331.491</u>.

Counties may also collect delinquent taxes and the interest and fees applicable to those collections.

Debt Financing

General Obligation Bonds. General Obligation (GO) bonds may be issued for either essential or general county purposes, as defined in Iowa Code section <u>331.441</u>. The bonds are payable from the proceeds of the county's debt service levy. A county board may issue essential purpose bonds after providing public notice and considering oral and written objections from residents and property owners (Iowa Code section <u>331.443</u>).

General purpose bonds require approval by at least 60.0% of the votes cast in a county special election (Iowa Code section <u>331.442</u>). When a small amount of bond issuance is under consideration, a county board may forgo a special election by issuing public notice of its intent and the right of residents to petition for an election. In FY 2024, the amount of the bond issuance allowable without an election is limited to:

- \$100,000 for counties with a population of 20,000 or less.
- \$200,000 for counties with a population of 20,001 to 50,000.
- \$300,000 for counties with a population exceeding 50,000.

•

However, <u>HF 718</u> (Property Tax, Assessments, and Bond Elections Act) will increase the dollar thresholds for nonelection general purpose bond issuances by 30.0% beginning July 1, 2024.

A single election or notice of intent may cover the issuance of bonds for more than one essential purpose or general purpose. The bonds may then be sold as a single issuance. If a general purpose is combined with an essential purpose in a single notice of intent, then the entire issue is subject to the election requirement.

Other statutory limits or requirements apply to some bonds issued for a variety of specific purposes. For example, statute limits the annual debt service levy permissible for essential purpose bonds related to public buildings (Iowa Code section <u>331.422(3)</u>). For purposes of funding water service projects, counties may establish a special service area tax district, incorporating only the unincorporated portions of the county. The debt service levy for such a project is levied only against taxable property within the special district.

Revenue Bonds. A county board may issue revenue bonds to pay for all or part of the cost of a project related to a county enterprise or combined county enterprise (lowa Code section <u>331.464</u>). A combined county enterprise is two or more county enterprises operated as a single enterprise. The bonds are payable solely out of the net revenues of the enterprise and are not considered to be a debt of the county. County boards may also issue revenue bonds to refund existing bonds or other obligations that are payable from the net revenues of the enterprise. Iowa Code section <u>331.463</u> specifies what is included in the cost of a project for purposes of issuing revenue bonds.

A county enterprise may be any of the following:

- Airports and airport systems.
- Works and facilities related to liquid and solid waste, sewage, and industrial waste.
- Swimming pools and golf courses.
- Equipping, enlarging, and improving a county public hospital.
- Building a county hospital in a county with a population of less than 150,000.
- A waterworks or single benefited water district.
- Housing for the elderly or disabled.

The issuance of revenue bonds requires adoption of a resolution by a majority vote of the county board members. Prior to adoption, the board must give public notice of intent and consider any oral or written objections from residents and property owners.

Other Authorized Debt. Current debt is short-term debt that is payable from resources that will have accrued by the end of the fiscal year in which the debt is incurred, useful for addressing a county's cash-flow needs. Current debt may be authorized only by resolution of a county board and may take the form of anticipatory warrants, loans from other county funds, and other formal short-term debt instruments or obligations.

Noncurrent debt is payable from resources that will accrue after the end of the fiscal year in which the debt is incurred, allowing the county to finance beyond the current year and across multiple years. Noncurrent debt can take the form of anticipatory warrants, advances from other funds, installment purchase contracts, and other formal debt instruments or obligations other than bonds. Noncurrent debt must be retired from the resources of the fund from which the original expenditure was made and for which the debt was incurred.

A county board may, by resolution, authorize noncurrent debt for any of the following purposes:

- Bridges or buildings destroyed by fire, flood, or other extraordinary casualty.
- Operation of the courts.
- Bridges made necessary by the construction of a public drainage improvement.
- Benefit of a person entitled to receive assistance from public funds.
- Expenditures authorized by vote of the electorate.
- Contracts executed on the basis of the county budget.
- Expenditures authorized by county board members acting as trustees or directors of a drainage district or other special district.
- Land acquisition and capital improvements for county conservation purposes not to exceed in any year the equivalent of a tax of \$0.0675 per \$1,000 of assessed value on all taxable property in the county.
- Purposes for which counties may issue general obligation bonds without an election.

Other Sources of Revenue.

Other sources of county revenue include:

- State shared revenues, such as road use taxes, franchise taxes, and fees collected for liquor licenses and beer permits.
- State tax replacements for a variety of tax credits and replacement programs, such as the Homestead Tax Credit, the Agricultural Land Tax Credit, and the Mobile Home Replacement Program.
- Federal funding received directly or passed through from the State.
- Contributions from other intergovernmental units, such as contracted law enforcement, E911 funding, child support recovery, and drainage district services.
- State grants and reimbursements related to a wide variety of programs, including emergency medical services, public and mental health services, veterans' services, environmental programs, and juvenile justice services.
- Payments in lieu of taxes from the federal, State, or local governments.
- Licenses and permits fees.
- Charges for service, such as fees collected by the county recorder, county treasurer, and sheriff, as well as any other fees charged by county entities.
- Earnings on investments.
- Rents collected on land, buildings, equipment and machinery, or other rents.
- Miscellaneous revenue from special assessments, sales of commodities, sale of seized property, and private grants and donations.

Sale of Capital Assets

A county board may dispose of capital assets and authorize the use of any proceeds for essential or general county purposes as allowed by law under Iowa Code section <u>331.361</u>.

Statewide Revenues

Statewide county revenues totaled \$3.224 billion in FY 2023, of which 41.40% was generated through taxes levied on property. Another 27.68% was generated through intergovernmental payments, including State shared revenues and grants, State property tax replacements, federal grants and entitlements, contributions and reimbursements from local governmental units and agencies, and payments in lieu of taxes.

Between FY 2013 and FY 2023, statewide county revenue grew by \$785.4 million or 32.20%. Revenue from taxes levied on property grew by \$356.8 million or 36.48%. Revenue from intergovernmental payments increased by \$243.2 million or 37.46%. **Figure 2** shows revenue by source for FY 2013 and FY 2023.

	FY 201	3	FY 2023		
	Percent			Percent	FY 2013
	Statewide	of Total	Statewide	of Total	vs.
	Revenue	Revenue	Revenue	Revenue	FY 2023
Taxes Levied on Property	\$1,007,203,406		\$1,393,236,839		
Uncollected Delinquent Taxes	(1,121,604)		(1,498,191)		
Credits to Taxpayers	(28,127,542)		(56,999,732)		
Net Current Property Taxes	\$ 977,954,260	40.10%	\$1,334,738,916	41.40%	36.48%
Intergovernmental Payments	649,377,791	26.63%	892,627,684	27.68%	37.46%
Transfers In	273,387,773	11.21%	503,949,619	15.63%	84.34%
Other County Taxes	149,026,326	6.11%	207,633,852	6.44%	39.33%
Charges for Services	109,281,049	4.48%	126,692,716	3.93%	15.93%
Miscellaneous	58,973,160	2.42%	61,673,850	1.91%	4.58%
General Long-Term Debt	175,645,300	7.20%	45,091,775	1.40%	-74.33%
Use of Money and Property	20,015,369	0.82%	30,990,149	0.96%	54.83%
Penalties and Interest	9,784,319	0.40%	6,662,274	0.21%	-31.91%
Licenses and Permits	8,544,346	0.35%	10,812,518	0.34%	26.55%
Fixed Asset Sales	6,517,366	0.27%	3,175,080	0.10%	-51.28%
Delinquent Property Taxes (collected)	448,152	0.02%	305,443	0.01%	-31.84%
Total	\$2,438,955,211		\$ 3,224,353,876		32.20%

Statewide Expenditures

In FY 2023, statewide county expenditures totaled \$3.703 billion. Expenditures for roads and transportation constituted 19.86% of the statewide total. Another 19.75% was expended for public safety and legal services.

Between FY 2013 and FY 2023, statewide county expenditures grew by \$1.430 billion, or 62.91%. The greatest percentage increases were for capital projects (183.64%) and administration (102.32%), consisting primarily of short-term debt and miscellaneous expenditures.

There was an 86.88% decrease in expenditures for mental health, intellectual disability, and developmental disabilities between FY 2013 and FY 2023. This is attributable to the State assuming responsibility for Mental Health and Disability Services (MHDS) regional funding due to 2021 Iowa Acts, <u>Senate File 619</u> (Taxation and Other Provisions Act), which increased funding to the regions on a per capita basis. For more information on the history of mental health funding, see the **Issue Review** <u>Adult Mental Health and Disability Services System Funding History</u>.

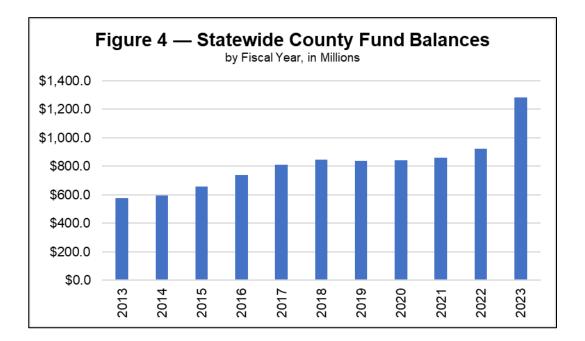
Figure 3 shows expenditures by function for FY 2013 and FY 2023. Each of the 12 function categories is described in further detail in **Appendix A**.

	FY 2013		FY 2023			
		Percent of	ercent of		FY 2013	
	Statewide	Total	Statewide	Total	VS.	
	Expenditures	Expenditures	Expenditures	Expenditures	FY 2023	
Roads and Transportation	\$ 473,270,913	20.82%	\$ 735,371,475	19.86%	55.38%	
Mental Health, Intellectual Disability,						
and Developmental Disabilities	185,285,845	8.15%	24,306,253	0.66%	-86.88%	
Public Safety and Legal Services	445,072,587	19.58%	731,257,518	19.75%	64.30%	
Transfers Out	267,220,366	11.76%	499,261,468	13.48%	86.84%	
Administration	217,127,093	9.55%	439,296,360	11.86%	102.32%	
Physical Health and Social Services	188,517,537	8.29%	266,576,329	7.20%	41.41%	
Capital Projects	169,286,821	7.45%	480,166,035	12.97%	183.64%	
County Environment and Education	131,021,806	5.76%	231,427,253	6.25%	76.63%	
Government Services to Residents	72,527,178	3.19%	104,658,026	2.83%	44.30%	
Long-Term Debt Service	99,170,012	4.36%	176,157,231	4.76%	77.63%	
Nonprogram Current	24,350,925	1.07%	14,747,398	0.40%	-39.44%	
Refunded Debt/Escrow	300,000	0.01%	0	0.00%	-100.00%	
Total	\$2,273,151,083		\$3,703,225,346		62.91%	

Appendices B and C include maps of FY 2023 revenue and expenditures, respectively, per capita by county. Also included are charts of FY 2023 statewide revenue and expenditures by category.

County Fund Balances

In FY 2013, the statewide total of county ending fund balances were \$577.0 million. In FY 2023, the statewide total of county ending fund balances were \$1.282 billion, which is an increase of \$705.2 million compared to FY 2013 (see **Figure 4**).



•

٠

In FY 2023, the statewide ending fund balance was 39.8% of statewide revenue. Counties with the largest and smallest fund balances compared to revenue are listed in **Figure 5**.

Largest		Small	Smallest		
Pocahontas	89.45%	Shelby	13.09%		
Adair	69.95%	Cass	14.48%		
Appanoose	69.62%	Hamilton	14.78%		
Bremer	65.18%	Grundy	17.54%		
Emmet	63.17%	Lucas	17.55%		
Page	63.16%	Scott	18.66%		
Wapello	61.74%	Wright	19.30%		
Dubuque	61.14%	Allamakee	19.57%		
Sioux	60.05%	Mitchell	20.36%		
Black Hawk	59.70%	Fremont	20.88%		
Source: Department of Management					

Figure 5 — FY 2023 County Fund Balances Compared to Revenue

Conclusion

County revenue has increased during the prior decade; however, changes enacted in <u>HF 718</u> (Property Tax, Assessments, and Bond Elections Act) from the 2023 Legislative Session regarding property taxes will have an impact on county revenue in the coming decade. New property tax rates take effect beginning in FY 2025.

Additional Information

The following resources provide more detail on county budgets and finance:

- Budgets and annual financial reports for individual counties: iowaonline.state.ia.us/localbudgets/default.aspx?cmd=gotopublicsite
- Annual summaries of county budgets in Iowa, FY 2001 through current: dom.iowa.gov/county-budget-reports
- County tax rates and levies, FY 2002 through current: <u>dom.iowa.gov/county-property-tax-rates?page=0</u>
- Issue Review: Iowa Property Tax and Local Government Finance Trends: <u>legis.iowa.gov/docs/publications/IR/1069776.pdf</u>
- Legislative Guide: Local Property Tax: legis.iowa.gov/docs/publications/LG/9447.pdf

Appendices

Appendix A — County Expenditure Functions (Categories)

Roads and Transportation

- Secondary Roads Administration and Engineering Administration of county-administered roads that provide rural land access for farming, living, livestock production, and recreation.
- Roadway Maintenance Maintenance of roads, bridges, and culverts; snow and ice control; traffic control; and road clearing.
- General Roadway Expenditures New equipment; equipment operations; real estate and buildings; and tools, materials, and supplies.
- Mass Transit Support of an aviation authority under Iowa Code chapter <u>330A</u> and tax aid to railroads under Iowa Code chapter <u>327H</u>.

Mental Health, Intellectual Disability, and Developmental Disabilities

- Services provided for individuals diagnosed with mental illness, intellectual disability, developmental disabilities, and brain injury.
- General administration expenses necessary to manage the service system.
- County-provided case management services.
- County-provided services other than case management, such as county care facilities and sheltered workshops.

Public Safety and Legal Services

- Law Enforcement Uniformed sheriff patrol and other police activities, investigations, unified law enforcement (the county's contribution to a public safety commission), contracted law enforcement provided to other entities, law enforcement communications, adult correctional services, and administration of law enforcement activities.
- Legal Services Criminal prosecution, the county medical examiner, and child support recovery.
- Emergency Services Ambulance, fire protection, rescue, and hazardous materials services; also includes the county's contributions to support a joint emergency management agency or E911 service commission.
- Assistance to the District Court System District court facilities, research and other assistance, and bailiff services.
- Court Proceedings Compensation and expenses for juries and witnesses, detention services, court costs, and service of civil papers.
- Juvenile Justice Administration Victim restitution, representation services provided by the county attorney, and court-appointed attorneys and other court costs for juveniles.

Transfers Out: Interfund operating transfers (loans) between budgeted funds that will not be repaid within the current fiscal year.

Administration

- Policy and Administration Expenditures for the board of supervisors, the offices of the county auditor and county treasurer, and independent auditing.
- Central Services General services that cannot be directly allocated to specific programs, such as printing and duplication, courthouse maintenance and operations, and equipment maintenance.
- Risk Management Services Insurance premiums and other costs related to tort liability, insuring public buildings, workers' compensation, property damage insurance, insuring

•

٠

county officers and employees against personal liability, and financing unemployment compensation benefits.

Physical Health and Social Services

- Physical Health Services Personal and family health services, communicable disease prevention and control, environmental health (food inspections, insect control, etc.), administration of the local board of health, and the county's contribution to a memorial hospital under Iowa Code chapter <u>37</u>.
- Services to the Poor Administration, general welfare services, and support of persons in county care facilities who are indigent.
- Services to Military Veterans Administration of the county commission of veteran affairs and direct benefits to veterans under Iowa Code chapter <u>35B</u>.
- Children's and Family Services Youth guidance, including the operation and maintenance of juvenile detention centers and shelters, diagnostic services, counseling, and other services; family protective services, including foster care and other court-ordered services; and services for disabled children attending the Board of Regents' special schools.
- Services to Other Adults Services for the elderly and other social services such as job training and placement.
- Chemical Dependency Treatment and preventive services.

Capital Projects

- Roadway construction.
- County conservation land acquisition and capital improvement projects.
- Other capital projects for county programs and activities.

County Environment and Education

- Environmental Quality Natural resources conservation, weed eradication, solid waste disposal, and environmental restoration.
- Conservation and Recreation Services County conservation board administration; maintenance and operation of parks and related facilities; and recreational services such as golf courses, beaches, and playgrounds and recreation centers.
- Animal Control Animal seizure, impoundment, and disposition, as well as costs related to bounties on wild animals and expenses of the State Apiarist.
- County Development Land use and building controls (regulation and inspection), housing rehabilitation and development, and community economic development.
- Educational Services Libraries, historic preservation, county fairs and 4-H clubs, county fairgrounds, memorial halls, art centers, museums, and other services and facilities.
- Presidential or Governor Declared Disasters Expenditures related to damage to property, buildings, equipment, and public facilities.

Government Services to Residents

- Representation Services Elections administration, costs for conducting local elections, and compensation of township officials and clerks.
- State Administrative Services Motor vehicle registration, driver licenses services, and recording of public documents.

Long-Term Debt Service

- Redemption of general obligation bonds or other long-term debt.
- Interest and other fiscal charges associated with general obligation bonds or other long-term debt.

Nonprogram Current

- Operations of a county farm.
- Interest on short-term debt.
- Pass-through grant moneys.
- Other nonprogram current expenses, such as refunds of amounts previously recorded as revenue and payment of claims for previously cancelled warrants.
- Other county enterprises that do not directly provide a service to residents.

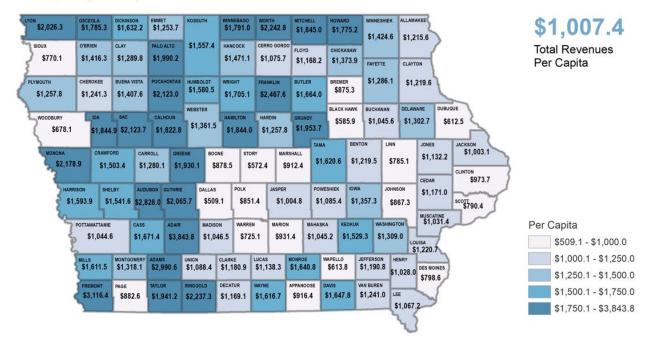
Refunded Debt/Escrow: Principal payments to refund debt and payments to escrow agents for defeased debt.

Other Functions: These functions are included in the county budgets submitted to the State but are not part of the expenditures for FY 2013 through FY 2023 discussed in this document:

- Interfund operating transfers (loans) between budgeted funds that will be repaid within the current fiscal year.
- Nonbudgetary uses, such as internal service funds for county programs and activities, temporary clearing accounts, and revenues and expenditures from enterprise funds generated by activities for which a fee is charged for goods and services.
- Revenues and expenditures disbursed on behalf of agencies that are not part of the county's budget, such as a local emergency management agency or E911 service board.

Appendix B — County Government Revenue — FY 2023

Per Capita by County from All Funds



County Revenues by Function and Percent of Total — FY 2023 Total: \$3,224.4 (in millions)

Net Current Property Taxes				\$1,334.7 (41.40%)
Intergovernmental			\$892.6 (27.68%)	
Operating Transfers In	-	\$503.9 (15.63%)		
Other County Taxes	\$207.6 (6.44	%)		
Charges For Services	\$126.7 (3.93%)			
Miscellaneous	\$61.7 (1.91%)			
General Long-Term Debt	\$45.1 (1.40%)			
Use Of Money And Property	\$31.0 (0.96%)			
Licenses And Permits	\$10.8 (0.34%)			
Penalities And Interest	\$6.7 (0.21%)			
Fixed Asset Sales	\$3.2 (0.10%)			
Delinquent Property Taxes	\$0.3 (0.01%)			
\$	0 \$5	00	\$1,000	\$1,500

Note: Per capita revenues are calculated by dividing a county's total revenues by the 2022 Census Population Estimate.

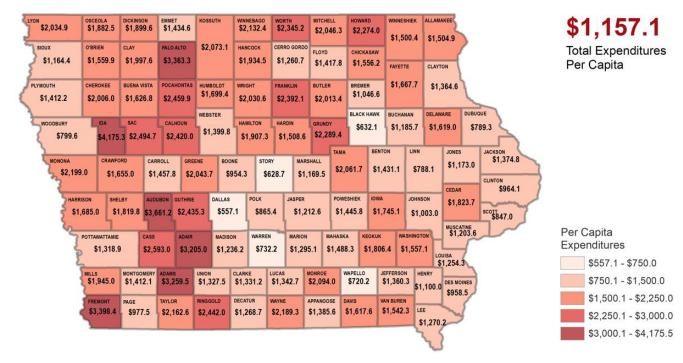
Sources: Department of Management and LSA calculations

٠

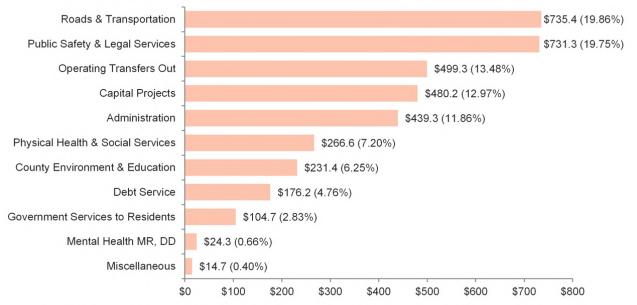
٠

Appendix C — County Government Expenditures — FY 2023

Per Capita by County from All Funds



County Expenditures by Function and Percent of Total — FY 2023 Total: \$3,703.2 (in millions)



Note: Per capita expenditures are calculated by dividing a county's total expenditures by the 2022 Decennial Census population. There is a negative relationship between county size (either total expenditures or population) and per capita expenditures. That is, the larger counties spend less per person for county government service; this can be attributed to economies of scale.

Sources: Department of Management and LSA calculations

•

Doc ID 1377626