January 15, 2015



Legislative Report Virtual Schools in Iowa Annual Report

STATE BOARD OF EDUCATION

State of Iowa Department of Education Grimes State Office Building 400 E. 14th Street Des Moines, IA 50319-0146

State Board of Education

Charles C. Edwards, Jr., President, Des Moines Michael L. Knedler, Vice President, Council Bluffs Brooke Axiotis, Des Moines Michael Bearden, Gladbrook Diane Crookham-Johnson, Oskaloosa Angela English, Dyersville Rosie Hussey, Clear Lake Mike May, Spirit Lake Mary Ellen Miller, Wayne County Hannah Rens, Student Member, Sioux City

Administration

Brad A. Buck, Director and Executive Officer of the State Board of Education

Division of Learning and Results

W. David Tilly, Deputy Director

Bureau of School Improvement

Amy Williamson, Chief Holly Barnes, Consultant Janet A. Boyd, Consultant Meredith MacQuigg, Consultant

It is the policy of the Iowa Department of Education not to discriminate on the basis of race, creed, color, sexual orientation, gender identity, national origin, sex, disability, religion, age, political party affiliation, or actual or potential parental, family or marital status in its programs, activities, or employment practices as required by the Iowa Code sections 216.9 and 256.10(2), Titles VI and VII of the Civil Rights Act of 1964 (42 U.S.C. § 2000d and 2000e), the Equal Pay Act of 1973 (29 U.S.C. § 206, et seq.), Title IX (Educational Amendments, 20 U.S.C.§§ 1681 – 1688), Section 504 (Rehabilitation Act of 1973, 29 U.S.C. § 794), and the Americans with Disabilities Act (42 U.S.C. § 12101, et seq.). If you have questions or complaints related to compliance with this policy by the Iowa Department of Education, please contact the legal counsel for the Iowa Department of Education, Grimes State Office Building, 400 E. 14th Street, Des Moines, IA 50319-0146, telephone number: 515-281-5295, or the Director of the Office for Civil Rights, U.S. Department of Education, Citigroup Center, 500 W. Madison Street, Suite 1475, Chicago, IL 60661-4544, telephone number: 312-730-1560, FAX number: 312-730-1576, TDD number: 877-521-2172, email: <u>OCR.Chicago@ed.gov</u>.

TABLE OF CONTENTS

| Table of Contents | 3 |
|-------------------|----|
| Overview | 4 |
| Appendix A | 6 |
| Appendix B | 13 |

OVERVIEW

I. BACKGROUND

During the 2012 legislative session, lawmakers amended Iowa Code section 256.7 to address online learning in the state of Iowa. The Iowa Department of Education (Department) was directed by legislation to conduct an annual survey of students attending online schools, to include not less than ten percent of the total number of students enrolled and not less than one hundred percent of students enrolled in online schools who are eligible for free and reduced price meals. In addition, CAM Community School District and Clayton Ridge Community School District shall annually submit to the Department, in the manner prescribed by the Department, data that includes but is not limited to student achievement and demographic characteristics, retention rates, and the percentage of enrolled students' active participation in extracurricular activities.

II. DEMOGRAPHIC AND ACHIEVEMENT DATA

The Department has received the following demographic characteristics, achievement data, retention rates, and active participation from both the Iowa Connections Academy at CAM Community School District (hereinafter "IACA") and Iowa Virtual Academy at Clayton Ridge Community School District (hereinafter "IAVA"): race, gender, poverty, disability, and English language learner (See Appendix).

III. SURVEY DATA

The Department conducted a survey of the students enrolled in both IACA and IAVA (See Appendix B). The surveys were conducted by Department staff via telephone for the student population in Kindergarten through third grade, and through an online survey for the students enrolled in grades four through twelve. The number surveyed, number of respondents, and response rate for each school are provided below.

| School | Number of responses | Number surveyed | Response rate |
|--------|---------------------|-----------------|---------------|
| IACA | 148 | 394 | 37.5% |
| IAVA | 117 | 285 | 41.0% |

The response rates obtained are within rates expected when conducting survey research through telephone or online methods.

IV. CONCLUSIONS

As required by legislation, both IACA and IAVA have submitted the required and available demographic data to the Department for school year 2014-2015. Additionally, the Department has conducted a survey of students enrolled in online schools. Furthermore, the evidence submitted supports that IACA and IAVA are continuing to operate schools with educational instruction and course content delivered primarily over the internet. It is the Department's recommendation, based on a review of the data collected, the continued delivery of instruction primarily over the internet be permitted to the extent legislation allows.

DEMOGRAPHIC DATA, RETENTION RATES, AND PARTICIPATION

Appendix A: Demographic Data

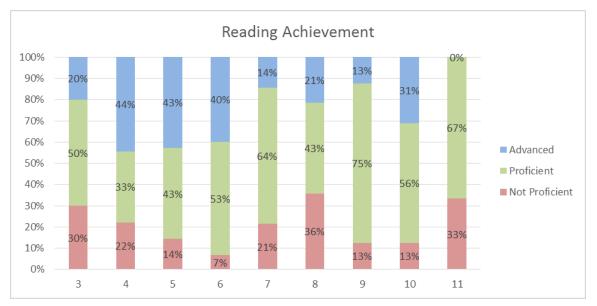
| Characteristic | IAVA | IACA |
|-----------------------------|------|------|
| Enrollment | 285 | 394 |
| Gender | | |
| Male | 126 | 172 |
| Female | 159 | 222 |
| Race and Ethnicity | | |
| White | 228 | 352 |
| African-American | 24 | 18 |
| Hispanic | 13 | 27 |
| Asian | * | * |
| Native American | * | 19 |
| Pacific Islander | * | * |
| Multiracial | 0 | 0 |
| Other Characteristics | | |
| English Language Learner | 0 | 0 |
| Disability | 18 | 44 |
| Free-Reduced Lunch Eligible | 97 | 154 |

Note: An asterisk (*) indicates that there are fewer than ten students in that particular cell. No data will be publicly reported for those cells, to protect student privacy pursuant to state and federal law.


IAVA Retention Rates, Achievement Data, and Participation

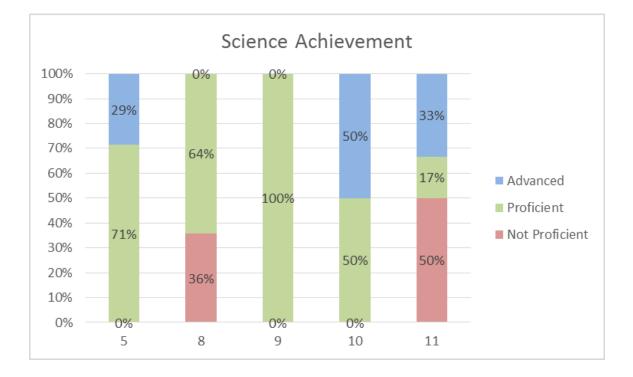
What is the K-12 in-year retention/re-registration rate for SY14-15?

- In-year retention:
 - School Year 12-13: W/D rate was 17%
 - School Year 13-14: W/D rate was 30%--- it's important to note that the school experienced significant growth last year with the addition of grades 7-12. We expect to see this metric get worse.
- Re-registration:
 - School Year 12-13: N/A; no students returning from the prior year as this was the school's first year of operation.
 - School Year 13-14: 88.5% of eligible students returned
 - School Year 14-15: 74% of eligible students returned



IAVA 2013-2014 Achievement





Participation

IOWA VIRTUAL ACADEMY CLUBS

FRENCH CLUB: 3 STUDENTS **SPANISH CLUB: 3 STUDENTS** LEGO CLUB: 1 STUDENT CARING FOR ANIMALS CLUB: 2 STUDENT VIRTUAL FIELD TRIPS CLUB: 1 ART CLUB: 2 STUDENTS CULINARY CLUB: 2 STUDENTS **DEBATE: 2 STUDENTS ENTREPRENEUR CLUB: 2 STUDENTS GETTING CRAFTY CLUB: 1 STUDENT GUITAR CLUB: 3 STUDENTS** PHOTOGRAPHY CLUB: 2 STUDENTS **SCRAPBOOKING: 2 STUDENTS** SOCIAL JUSTICE CLUB: 1 STUDENT WRITING CLUB: 1 STUDENT AMERICAN SIGN LANGUAGE CLUB: 1 STUDENT

TOTAL STUDENTS IN CLUBS: 29

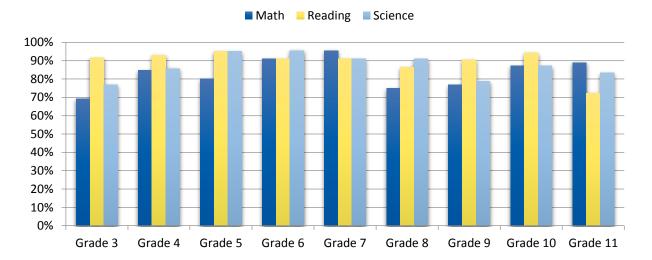
IACA Retention Rates, Achievement Data, and Participation

| | 11/30/2 | 013 | 10/31/2 | 014 | 11/30/20 | 14 | |
|--------------------------------|---------|------|---------|------|----------|------|---------|
| | # | % | # | % | # | % | %Change |
| Iowa Connections Academy | 324 | 100% | 403 | 100% | 394 | 100% | 22 % |
| Grades PK- 2 | 26 | 8% | 41 | 10% | 41 | 10% | 58 % |
| KG | 11 | 3% | 10 | 2% | 11 | 3% | 0 % |
| 1 | 10 | 3% | 14 | 3% | 13 | 3% | 30 % |
| 2 | 5 | 2% | 17 | 4% | 17 | 4% | 240 % |
| Grades 3-5 | 44 | 14% | 47 | 12% | 46 | 12% | 5 % |
| 3 | 11 | 3% | 10 | 2% | 10 | 3% | -9 % |
| 4 | 14 | 4% | 16 | 4% | 16 | 4% | 14 % |
| 5 | 19 | 6% | 21 | 5% | 20 | 5% | 5 % |
| Grades 6-8 | 92 | 28% | 93 | 23% | 94 | 24% | 2 % |
| 6 | 24 | 7% | 25 | 6% | 26 | 7% | 8 % |
| 7 | 23 | 7% | 36 | 9% | 36 | 9% | 57 % |
| 8 | 45 | 14% | 32 | 8% | 32 | 8% | -29 % |
| Grades 9-12 | 162 | 50% | 222 | 55% | 213 | 54% | 31 % |
| 9 | 56 | 17% | 61 | 15% | 59 | 15% | 5 % |
| 10 | 71 | 22% | 78 | 19% | 70 | 18% | -1 % |
| 11 | 24 | 7% | 64 | 16% | 63 | 16% | 163 % |
| 12 | 11 | 3% | 19 | 5% | 21 | 5% | 91 % |
| | | | | | | | |
| New | 173 | 53% | 197 | 49% | 198 | 50% | 14% |
| Returning | 151 | 47% | 206 | 51% | 196 | 50% | 30% |

| | N Enrolled Last day of 2013-14 | % Returned for 2014-15 |
|---------|-----------------------------------|---------------------------|
| Grade K | 8 | 75.0% |
| Grade 1 | 12 | 75.0% |
| Grade 2 | 5 | 60.0% |
| Grade 3 | 9 | 77.8% |
| Grade 4 | 14 | 71.4% |
| Grade 5 | 22 | 63.6% |
| Grade 6 | 25 | 76.0% |

| Grade 7 | 25 | 76.0% |
|-------------|-----|-------|
| Grade 8 | 51 | 62.7% |
| Grade 9 | 60 | 68.3% |
| Grade 10 | 71 | 80.3% |
| Grade 11 | 19 | 84.2% |
| Grade 12 | 12 | 0.0% |
| Grand Total | 333 | 70.0% |

State Test Results 2013-14: All Tested Students



| Math | Grade 3 | Grade 4 | Grade 5 | Grade 6 | Grade 7 | Grade 8 | Grade 9 | Grade 10 | Grade 11 |
|--------------|------------|------------|------------|------------|------------|------------|------------|-------------|-------------|
| N | 13 | 13 | 20 | 22 | 22 | 44 | 52 | 70 | 18 |
| % Proficient | 69.2 | 84.6 | 80.0 | 90.9 | 95.5 | 75.0 | 76.9 | 87.1 | 88.9 |

| Reading | Grade 3 | Grade 4 | Grade 5 | Grade 6 | Grade 7 | Grade 8 | Grade 9 | Grade 10 | Grade 11 |
|--------------|------------|------------|------------|------------|------------|------------|------------|-------------|-------------|
| Ν | 12 | 14 | 20 | 22 | 22 | 44 | 52 | 70 | 18 |
| % Proficient | 91.7 | 92.9 | 95.0 | 90.9 | 90.9 | 86.4 | 90.4 | 94.3 | 72.2 |

| Science | Grade 3 | Grade 4 | Grade 5 | Grade 6 | Grade 7 | Grade 8 | Grade 9 | Grade 10 | Grade 11 |
|--------------|------------|------------|------------|------------|------------|------------|------------|-------------|-------------|
| N | 13 | 14 | 20 | 22 | 22 | 44 | 52 | 70 | 18 |
| % Proficient | 76.9 | 85.7 | 95.0 | 95.5 | 90.9 | 90.9 | 78.9 | 87.1 | 83.3 |

Participation

45 out of 394 students are involved in IACA sponsored clubs. The following clubs have at least one student participating.

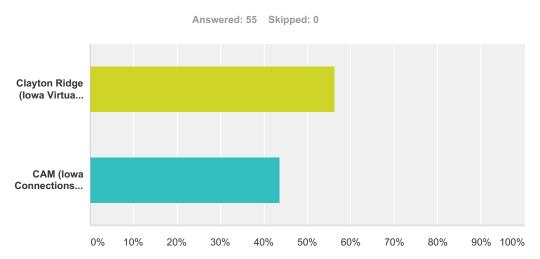
- Broadcast and Theater Arts Club
- The Monitor Newspaper
- Robotics Club II
- Pen Pal Club
- College Planning Club
- First Generation Club
- High School Gaming and Technology Club
- Brainteasers Club
- Broadcast and Theater Arts Club
- Advanced Chess
- Introduction to Chess
- Math Club I
- Arts and Crafts Club
- Digital Story telling Club
- Pens and Lens Magazine
- Quiz Bowl Club I
- Art Club I
- Movie Club
- Book Club
- Digital Storytelling Club
- Debate Club
- Environmental Club

APPENDIX B

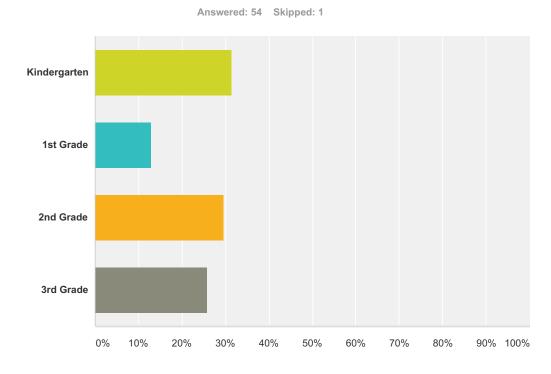
SURVEY DATA

2014 Online Schools Student Survey Grades K-3

Q1 Which of the online schools do you go to?



| Answer Choices | Responses | |
|--------------------------------------|-----------|----|
| Clayton Ridge (Iowa Virtual Academy) | 56.36% | 31 |
| CAM (Iowa Connections Academy) | 43.64% | 24 |
| Total | | 55 |

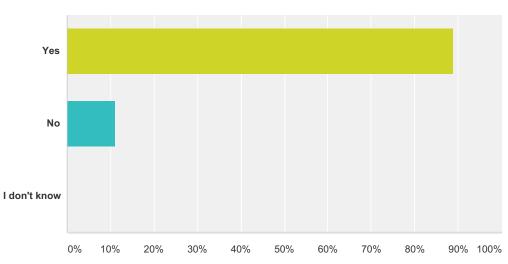


Q2 What grade are you in?

| Answer Choices | Responses | |
|----------------|-----------|----|
| Kindergarten | 31.48% | 17 |
| 1st Grade | 12.96% | 7 |
| 2nd Grade | 29.63% | 16 |
| 3rd Grade | 25.93% | 14 |
| Total | | 54 |

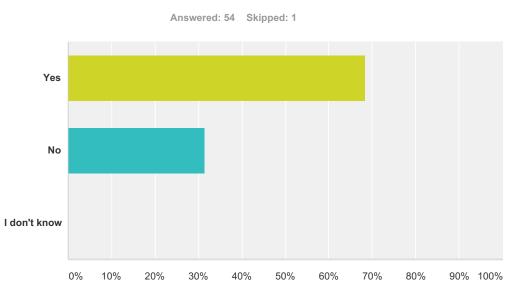
Q3 Do you start school at the same time every day?

Answered: 54 Skipped: 1

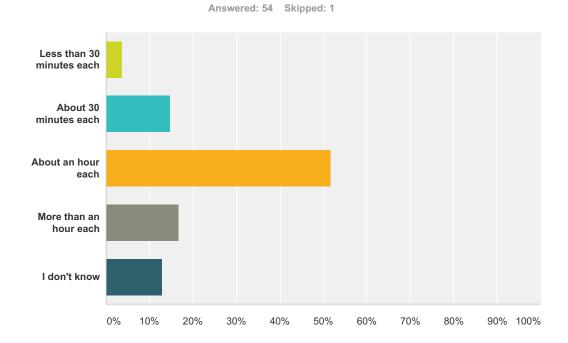


| Answer Choices | Responses |
|----------------|------------------|
| Yes | 88.89% 48 |
| No | 11.11% 6 |
| l don't know | 0.00% |
| Total | 54 |

Q4 Do you need to tell your teacher or principal if you will be late or absent from school?



| Answer Choices | Responses |
|----------------|------------------|
| Yes | 68.52% 37 |
| No | 31.48% 17 |
| l don't know | 0.00% 0 |
| Total | 54 |

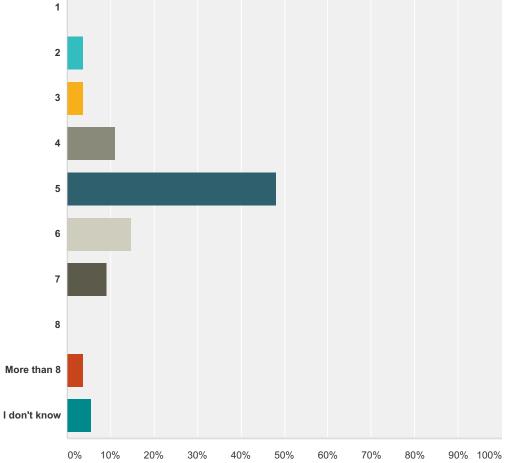


Q5 How long are your classes?

| Answer Choices | Responses | |
|---------------------------|-----------|----|
| Less than 30 minutes each | 3.70% | 2 |
| About 30 minutes each | 14.81% | 8 |
| About an hour each | 51.85% | 28 |
| More than an hour each | 16.67% | 9 |
| l don't know | 12.96% | 7 |
| Total | | 54 |

Q6 How many classes do you have each day?

Answered: 54 Skipped: 1



| Answer Choices | Responses |
|----------------|------------------|
| 1 | 0.00% 0 |
| 2 | 3.70% 2 |
| 3 | 3.70% 2 |
| 4 | 11.11% 6 |
| 5 | 48.15% 26 |
| 6 | 14.81% 8 |
| 7 | 9.26% 5 |
| 1 | |
| 8 | 0.00% 0 |
| More than 8 | 3.70% 2 |

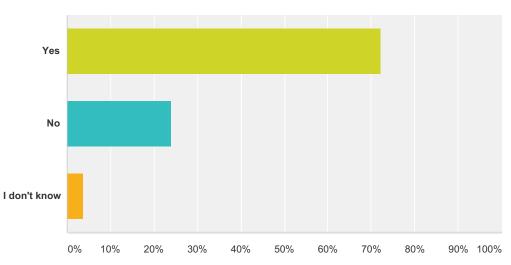
I don't know 5.56% 3 Total 5.56% 54

2014 Online Schools Student Survey Grades K-3

7 / 20

Q7 Do you finish school at the same time every day?

Answered: 54 Skipped: 1



| Answer Choices | Responses | |
|----------------|-----------|----|
| Yes | 72.22% | 39 |
| No | 24.07% | 13 |
| l don't know | 3.70% | 2 |
| Total | | 54 |

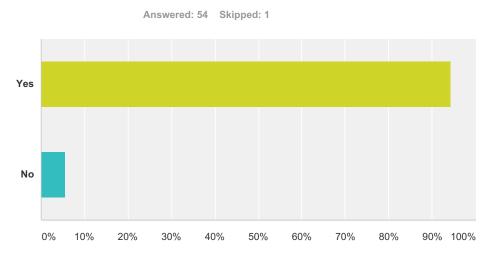
2014 Online Schools Student Survey Grades K-3

Q8 How long is your school day?

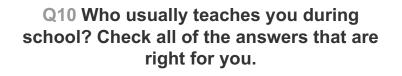
Answered: 54 Skipped: 1 Less than 4 hours or more (half a... Idon't know 0% 10% 20% 30% 40% 50% 60% 70% 80% 90% 10%

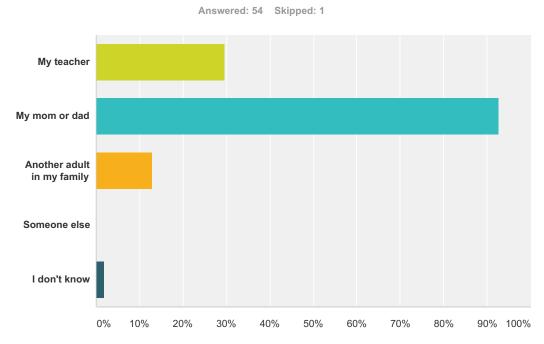
| Answer Choices | Responses |
|--|------------------|
| Less than 4 hours (less than half a day) | 7.41% 4 |
| 4 hours or more (half a day or more) | 90.74% 49 |
| l don't know | 1.85% 1 |
| Total | 54 |

Q9 If you were bullied by someone on your computer or phone, would you know how to report it to your school?



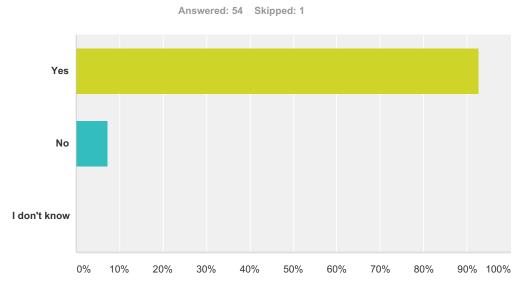
| Answer Choices | Responses |
|----------------|------------------|
| Yes | 94.44% 51 |
| No | 5.56% 3 |
| Total | 54 |





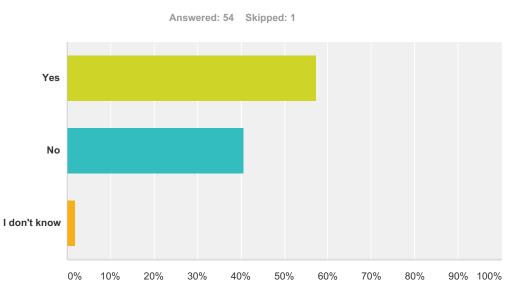
| Answer Choices | Responses | |
|----------------------------|-----------|----|
| My teacher | 29.63% | 16 |
| My mom or dad | 92.59% | 50 |
| Another adult in my family | 12.96% | 7 |
| Someone else | 0.00% | 0 |
| l don't know | 1.85% | 1 |
| Total Respondents: 54 | | |

Q11 During your classes, does your teacher spend time talking to you and showing you how to do the things you are learning?



| Answer Choices | Responses | |
|----------------|-----------------|----|
| Yes | 92.59% 5 | 50 |
| No | 7.41% | 4 |
| l don't know | 0.00% | 0 |
| Total | 5 | 54 |

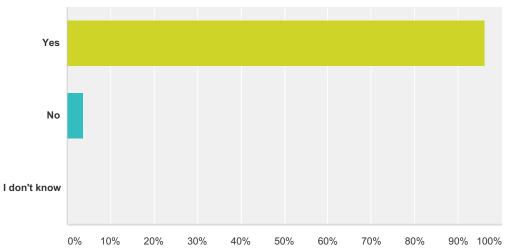
Q12 Do you work in groups with other students during or outside class?



| Answer Choices | Responses |
|----------------|------------------|
| Yes | 57.41% 31 |
| No | 40.74% 22 |
| l don't know | 1.85% 1 |
| Total | 54 |

Q13 Do you have time to work on your own during any of your classes?

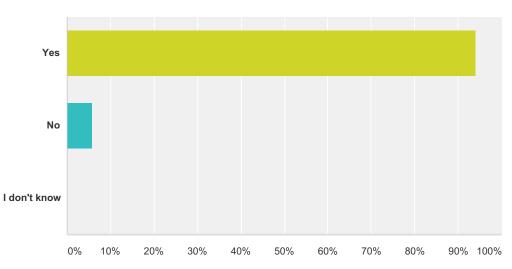
Answered: 54 Skipped: 1



| Answer Choices | Responses | |
|----------------|-----------|----|
| Yes | 96.30% | 52 |
| No | 3.70% | 2 |
| l don't know | 0.00% | 0 |
| Total | | 54 |

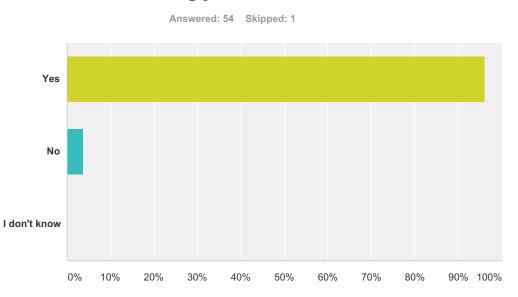
Q14 Is there time to study during any of your classes?

Answered: 52 Skipped: 3



| Answer Choices | Responses | |
|----------------|-----------|----|
| Yes | 94.23% | 49 |
| No | 5.77% | 3 |
| l don't know | 0.00% | 0 |
| Total | | 52 |

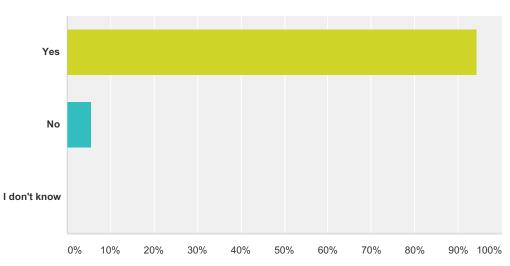
Q15 Are you called on to answer questions during your classes?



| Answer Choices | Responses | |
|----------------|-----------|----|
| Yes | 96.30% | 52 |
| No | 3.70% | 2 |
| l don't know | 0.00% | 0 |
| Total | | 54 |

Q16 Can you ask questions during your classes?

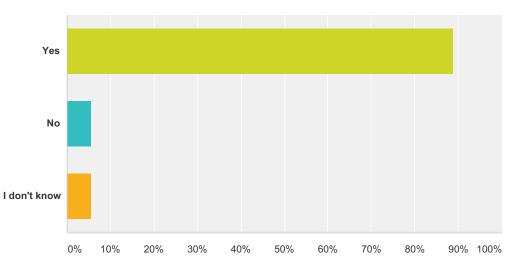
Answered: 54 Skipped: 1



| Answer Choices | Responses | |
|----------------|-----------|----|
| Yes | 94.44% | 51 |
| No | 5.56% | 3 |
| l don't know | 0.00% | 0 |
| Total | | 54 |

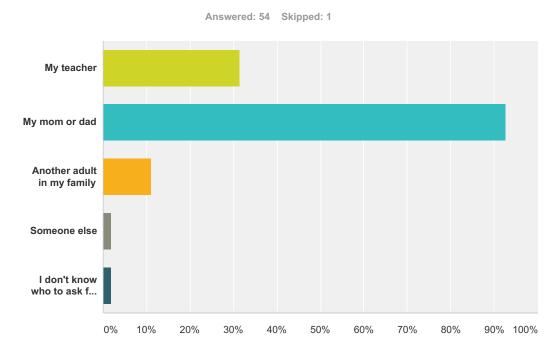
Q17 Do you know how well you are doing in your classes?

Answered: 54 Skipped: 1



| Answer Choices | Responses | |
|----------------|------------------|---|
| Yes | 88.89% 48 | 3 |
| No | 5.56% 3 | 3 |
| l don't know | 5.56% 3 | 3 |
| Total | 54 | 4 |

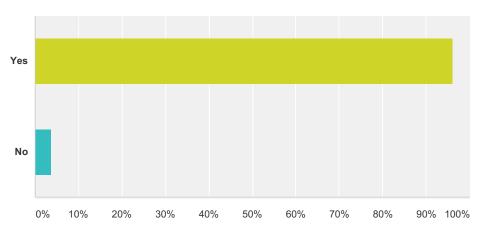
Q18 If you need help with your work, who do you ask? Check all of the answers that are right for you.



| Answer Choices | Responses | |
|----------------------------------|-----------|----|
| My teacher | 31.48% | 17 |
| My mom or dad | 92.59% | 50 |
| Another adult in my family | 11.11% | 6 |
| Someone else | 1.85% | 1 |
| I don't know who to ask for help | 1.85% | 1 |
| Total Respondents: 54 | | |

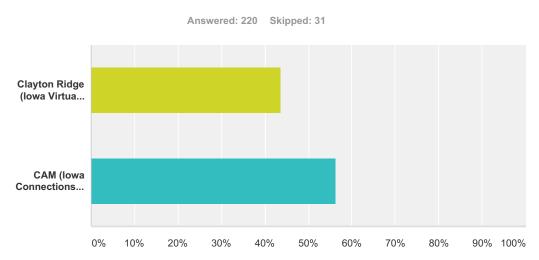
Q19 Do you know what your teacher expects you to learn in your classes?

Answered: 53 Skipped: 2

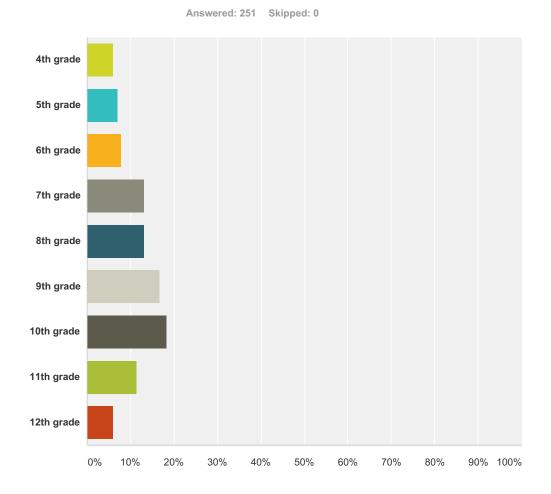


| Answer Choices | Responses | |
|----------------|-----------|----|
| Yes | 96.23% | 51 |
| No | 3.77% | 2 |
| Total | | 53 |

Q1 Which of the online schools do you go to?



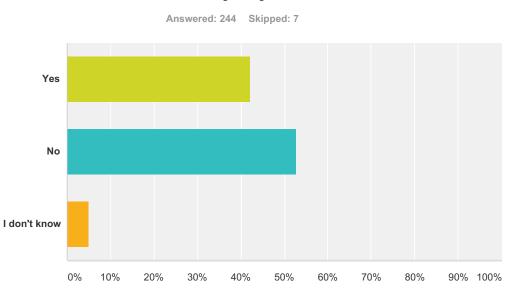
| Answer Choices | Responses | |
|--------------------------------------|-----------|-----|
| Clayton Ridge (Iowa Virtual Academy) | 43.64% | 96 |
| CAM (Iowa Connections Academy) | 56.36% | 124 |
| Total | | 220 |



Q2 What grade are you in?

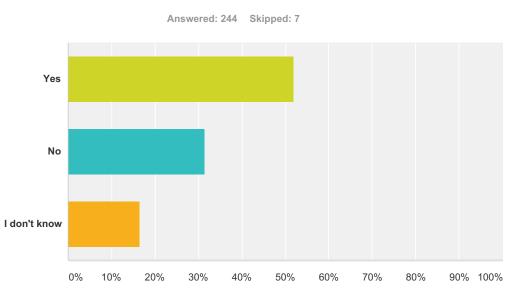
| Answer Choices | Responses | |
|----------------|-----------|-----|
| 4th grade | 5.98% | 15 |
| 5th grade | 7.17% | 18 |
| 6th grade | 7.97% | 20 |
| 7th grade | 13.15% | 33 |
| 8th grade | 13.15% | 33 |
| 9th grade | 16.73% | 42 |
| 10th grade | 18.33% | 46 |
| 11th grade | 11.55% | 29 |
| 12th grade | 5.98% | 15 |
| Total | | 251 |

Q3 Do you start school at the same time every day?

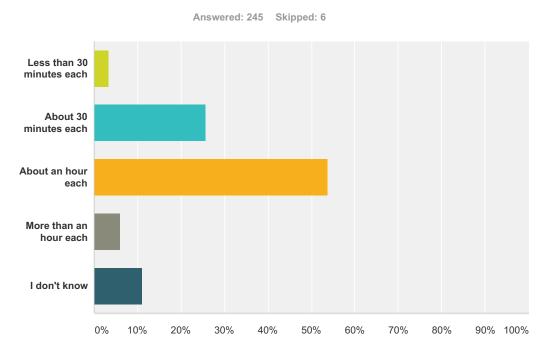


| Answer Choices | Responses | |
|----------------|-----------------|-----|
| Yes | 42.21% 1 | 103 |
| No | 52.87% | 129 |
| l don't know | 4.92% | 12 |
| Total | 2 | 244 |

Q4 Do you need to tell your teacher or principal if you will be late or absent from school?



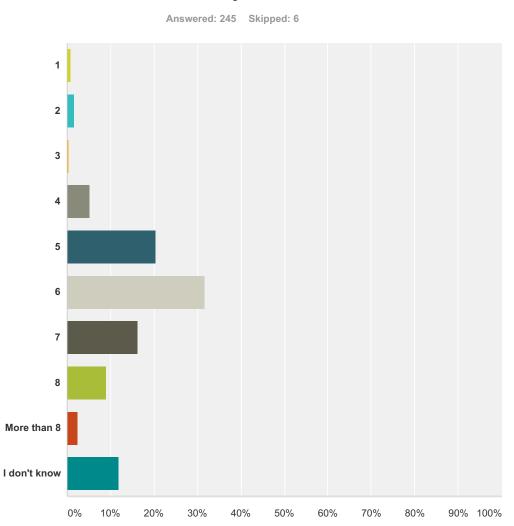
| Answer Choices | Responses | |
|----------------|-----------|-----|
| Yes | 52.05% | 127 |
| No | 31.56% | 77 |
| l don't know | 16.39% | 40 |
| Total | | 244 |



Q5 How long are your classes?

| Answer Choices | Responses | |
|---------------------------|-----------|-----|
| Less than 30 minutes each | 3.27% | 8 |
| About 30 minutes each | 25.71% | 63 |
| About an hour each | 53.88% | 132 |
| More than an hour each | 6.12% | 15 |
| I don't know | 11.02% | 27 |
| Total | | 245 |

Q6 How many classes do you have each day?

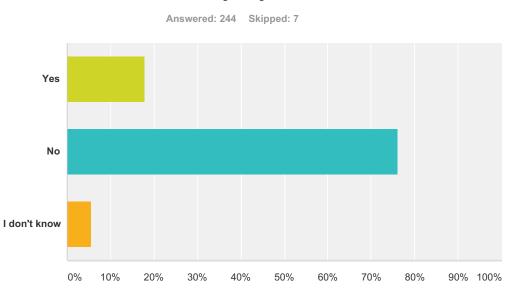


| Answer Choices | Responses |
|----------------|------------------|
| 1 | 0.82% 2 |
| 2 | 1.63% 4 |
| 3 | 0.41% 1 |
| 4 | 5.31% 13 |
| 5 | 20.41% 50 |
| 6 | 31.84% 78 |
| 7 | 16.33% 40 |
| | 8.98% 22 |
| 8 | 0.30 /0 22 |
| More than 8 | 2.45% 6 |

I don't know 11.84% 29 Total 245

2014 Online Schools Student Survey Grades 4-12

Q7 Do you finish school at the same time every day?



| Answer Choices | Responses | |
|----------------|-----------|-----|
| Yes | 18.03% | 44 |
| No | 76.23% | 186 |
| l don't know | 5.74% | 14 |
| Total | | 244 |

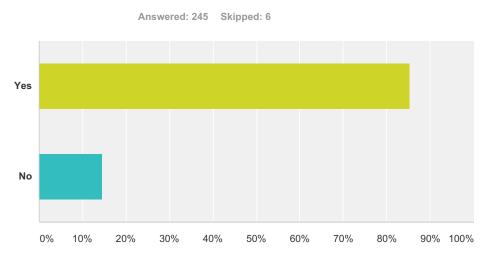
2014 Online Schools Student Survey Grades 4-12

Answered: 245 Skipped: 6 Less than 4 hours or more (half a... Idon't know 0% 10% 20% 30% 40% 50% 60% 70% 80% 90% 100%

| Answer Choices | Responses |
|--|-------------------|
| Less than 4 hours (less than half a day) | 5.31% 13 |
| 4 hours or more (half a day or more) | 86.94% 213 |
| I don't know | 7.76% 19 |
| Total | 24 |

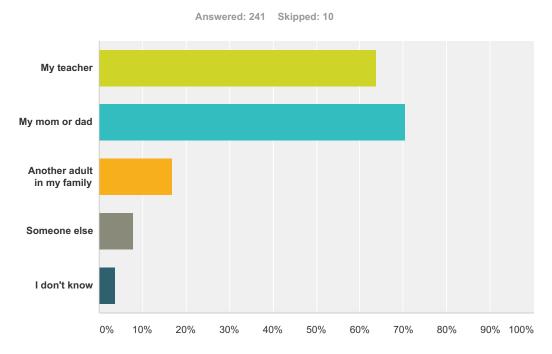
Q8 How long is your school day?

Q9 If you were bullied by someone on your computer or phone, would you know how to report it to your school?



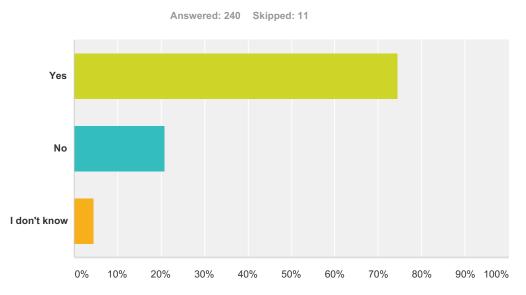
| Answer Choices | Responses |
|----------------|-------------------|
| Yes | 85.31% 209 |
| No | 14.69% 36 |
| Total | 245 |

Q10 Who usually teaches you during school? Check all of the answers that are right for you.



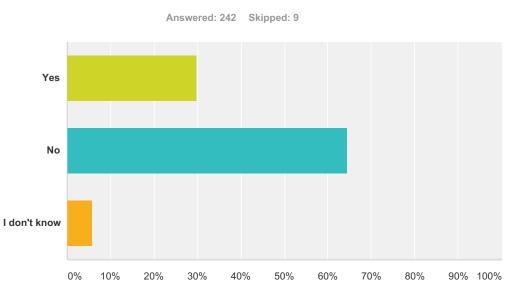
| Answer Choices | Responses | |
|----------------------------|-----------|-----|
| My teacher | 63.90% | 154 |
| My mom or dad | 70.54% | 170 |
| Another adult in my family | 17.01% | 41 |
| Someone else | 7.88% | 19 |
| l don't know | 3.73% | 9 |
| Total Respondents: 241 | | |

Q11 During your classes, does your teacher spend time talking to you and showing you how to do the things you are learning?



| Answer Choices | Responses | |
|----------------|-----------|-----|
| Yes | 74.58% | 179 |
| No | 20.83% | 50 |
| l don't know | 4.58% | 11 |
| Total | | 240 |

Q12 Do you work in groups with other students during or outside class?



| Answer Choices | Responses | |
|----------------|-----------|-----|
| Yes | 29.75% | 72 |
| No | 64.46% | 156 |
| l don't know | 5.79% | 14 |
| Total | | 242 |

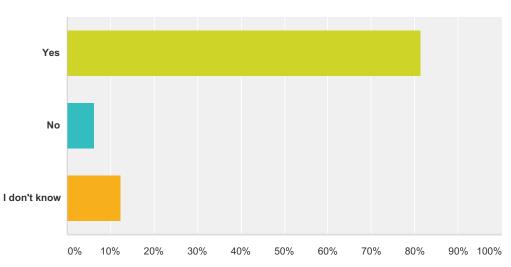
Q13 Do you have time to work on your own during any of your classes?

 Yes
 I don't know
 0%
 10%
 20%
 30%
 40%
 50%
 60%
 70%
 80%
 90%
 100%

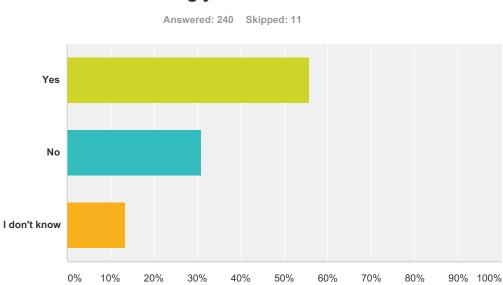
| Answer Choices | Responses | |
|----------------|-----------|-----|
| Yes | 93.80% | 227 |
| No | 2.48% | 6 |
| l don't know | 3.72% | 9 |
| Total | | 242 |

Q14 Is there time to study during any of your classes?

Answered: 242 Skipped: 9



| Answer Choices | Responses | |
|----------------|-----------|-----|
| Yes | 81.40% | 197 |
| No | 6.20% | 15 |
| l don't know | 12.40% | 30 |
| Total | | 242 |



Q15 Are you called on to answer questions during your classes?

| Answer Choices | Responses |
|----------------|-------------------|
| Yes | 55.83% 134 |
| No | 30.83% 74 |
| l don't know | 13.33% 32 |
| Total | 240 |

Q16 Can you ask questions during your classes?

Yes

No

I don't know

50%

60%

70%

80%

90% 100%

| Answer Choices | Responses | |
|----------------|-----------|-----|
| Yes | 91.25% | 219 |
| No | 4.17% | 10 |
| l don't know | 4.58% | 11 |
| Total | | 240 |

40%

30%

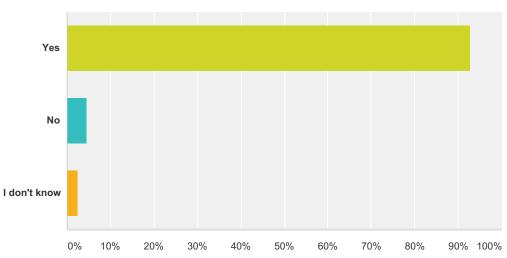
0%

10%

20%

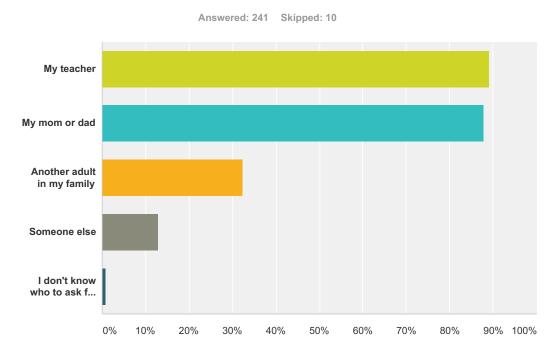
Q17 Do you know how well you are doing in your classes?

Answered: 242 Skipped: 9



| Answer Choices | Responses | |
|----------------|-----------|-----|
| Yes | 92.98% | 225 |
| No | 4.55% | 11 |
| l don't know | 2.48% | 6 |
| Total | | 242 |

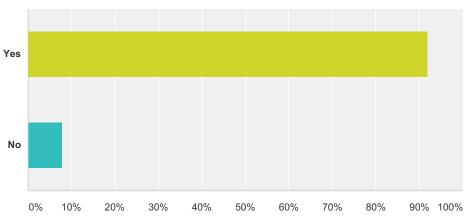
Q18 If you need help with your work, who do you ask? Check all of the answers that are right for you.



| Answer Choices | Responses | |
|----------------------------------|-----------|-----|
| My teacher | 89.21% | 215 |
| My mom or dad | 87.97% | 212 |
| Another adult in my family | 32.37% | 78 |
| Someone else | 12.86% | 31 |
| I don't know who to ask for help | 0.83% | 2 |
| Total Respondents: 241 | | |

Q19 Do you know what your teacher expects you to learn in your classes?

Answered: 242 Skipped: 9



| Answer Choices | Responses | |
|----------------|------------------|-----|
| Yes | 92.15% 22 | 223 |
| No | 7.85% | 19 |
| Total | 2 | 242 |