

# 2021 Annual Report & Budget Summary

December 2021



## **Acknowledgments**

#### Suggested Citation:

Iowa Department of Public Health. 2021 Annual Report & Budget Summary. Des Moines: Iowa Dept. of Public Health, 2021. <a href="https://idph.iowa.gov/annual-reports">https://idph.iowa.gov/annual-reports</a>.

Gov. Kim Reynolds Lt. Gov. Adam Gregg IDPH Interim Director Kelly Garcia

Report Contact Information: Robert Stewart, Bureau of Public Health Performance robert.stewart@idph.iowa.gov 515-473-4726

## Mission, Vision, and Guiding Principles

#### Vision for Iowa

Healthy Iowans in Healthy Communities

## **Mission**

Protecting and Improving the Health of Iowans

## Vision for IDPH

Iowa's Leader for Population Health

## **Guiding Principles**

#### Accountability

We act with integrity and strive for fairness in all we do.

#### Collaboration/teamwork

o We value internal and external partnerships, and remain flexible to new and diverse ideas.

#### Communication

• We use timely, effective, and open dialogue to increase collaboration and participation in protecting and improving health.

#### Health equity

 We promote health for all by working to reduce health disparities and focusing on health where people live, learn, work, and play.

#### Quality

 We are dedicated to efficiency, effectiveness, and the continuous improvement of our processes and services.

#### Results oriented

 We strive for excellence through decision-making that is priority-focused, data-driven, and evidence-based.

#### Workforce development

o We continually work to develop the skills and competencies of our workforce.

## A Message from the Director

2021 was a remarkable year for public health in our country, our state, and the Department of Public Health. As a lead agency for the state's COVID-19 response, the department was tasked with distributing millions of vaccine doses across the state and as well as assisting local governments, public health agencies, and school districts with their response plans to ensure the safety of all Iowans, especially those most vulnerable to the novel coronavirus.

In addition to the agency's focus on responding to the pandemic, we have continued our work protecting and improving the health of all who live, learn, work, and play in Iowa by doing everything we can to ensure everyone has access to the resources and services needed to be healthy. As part of this commitment, we continued our work with our colleagues at the Department of Human Services to align our work and create a new health and human services organizational structure that optimizes delivery of services, supports efficiency and ease of work for staff, and integrates programs and services with community resources.

#### A few highlights of IDPH's 2021 work include:

- The department played a lead role in the <u>state's COVID-19 response</u>.
- Iowa enrolled in the <u>Alliance for Innovation on Maternal Health (AIM) Program</u> with the goal of reducing maternal deaths and severe morbidity by supporting data-driven, evidence-based care practices.
- 108 community water systems in Iowa were awarded the <u>CDC Water Fluoridation Quality Award</u> and five communities were awarded the 50 Year Award for maintaining continuous community water fluoridation from 1969-2019.
- To further reduce opioid-involved deaths in Iowa, IDPH and the Iowa Board of Pharmacy sponsored a new initiative to provide naloxone at local pharmacies for free.
- The department introduced a new <u>performance management system</u> utilizing the <u>Results-Based</u>
   <u>Accountability™</u> framework, quarterly performance management workshops, and publicly available <u>performance measures</u>.

As we move into calendar year 2022, we look forward to continuing our work with Iowans, stakeholder organizations, local and federal public health partners and other state agencies to protect and improve the health of everyone who chooses to live, learn, work, and play in our great state!

All my best,

Kelly Garcia Interim Director

## Increase the number of Iowans who are at a healthy weight

#### What does the data show?

More than 1 in 3 youth (10-17) and 2 in 3 adults have unhealthy weights.

Almost 70% of youth (6-11) and 80% of youth (12 to 17) need more physical activity each week.

80% of babies are breastfed at some point in their first year of life.

#### What does IDPH do?

- Each month, the <u>lowa WIC program</u> provides nutrition education, breastfeeding promotion and support, and healthy foods to approximately 59,000 women, infants and children. WIC food purchases at local grocery stores generate about \$38.3 million each year for Iowa's economy.
- Promotes <u>awareness of prediabetes</u> and the evidence-based National Diabetes Prevention Program. As of April 2021, 3,167 people have participated in diabetes prevention programs around lowa.
- Coordinates the <u>Pick a better snack™</u> program in 118 elementary schools, reaching over 24,000 students and their parents.
- Promotes one hour of daily physical activity for children through the <u>Play Your Way</u> campaign.
- The <u>Disability and Health program</u> supports efforts to include adults with disabilities in activities
  promoting physical activity and better nutrition, while working to remove barriers to health care and
  access to routine preventive services.
- Partners with Iowa's Healthiest State Initiative to provide resources, funding and support for promoting nutrition and physical activity through 5-2-1-0 Healthy Choices Count!

- View trends for data in the "What does the data show?" section in the appendices.
- View more performance data on the IDPH performance measures web page.

## Reduce the impact of cancer among Iowans

#### What does the data show?

About 40% of Iowans will develop cancer in their lifetime.¹ Iowa's rates for new diagnoses of breast, colorectal and lung cancer are higher than the national average.

Cancer accounts for 1 in 5 deaths in Iowa. Iowa's death rates for colorectal and lung cancer are higher than the national average.

Despite a higher incidence of female breast cancer since 2014, Iowa's death rate is lower than the national average.

#### What does IDPH do?

- Reached 23,619 Iowans ages 50-75 for <u>colorectal cancer screening</u> in 7 health systems, 24 clinics and 147 healthcare providers in FQHCs since 2015. Screening potentially saved 138 Iowans' lives from colorectal cancer by removing pre-cancerous polyps during a colonoscopy.
- Maintained a network of 22 local boards of health and community health workers and partnered
  with more than 1,000 healthcare facilities across Iowa to provide <u>breast and cervical cancer</u>
  <u>screening</u> for 2,378 Iowans, including 833 Pap tests, 758 HPV co-tests, 1,824 clinical breast exams
  and 2,216 mammograms in 2020.
- Supports <u>Iowa Students for Tobacco Education and Prevention</u> (ISTEP), a statewide youth-led tobacco prevention and education program for Iowa students grades 7-12.
- Maintains a <u>Smoke-Free Homes</u> registry of more than 1,320 smoke-free rental properties, as well as
  assists landlords, property managers and affordable housing programs in implementing a smokefree rule.
- Partners with Iowa's Healthiest State Initiative to provide resources, funding and support for promoting nutrition and physical activity through <u>5-2-1-0 Healthy Choices Count!</u>

- View trends for data in the "What does the data show?" section in the appendices.
- View more data on the IDPH performance measures web page.

<sup>&</sup>lt;sup>1</sup> State Health Registry of Iowa

## Improve maternal, infant, child, and family health and well-being in Iowa

#### What does the data show?

Screenings for children to ensure healthy physical, behavioral, and social development have increased nearly 20% since 2016.

The infant mortality rate is decreasing. However, disparities exist. The rate for non-Hispanic Black mothers was more than 2½ times higher than for non-Hispanic White mothers.

More lowa youth (under 18) are getting preventive dental care than the national average.

#### What does IDPH do?

- Ensures all Iowa newborns are screened for over 50 congenital or inherited conditions and hearing loss. That is over 37,000 babies a year.
- Last year, 78,278 children received preventive health services from 23 <u>Title V Child and Adolescent Health</u> agencies serving all counties throughout Iowa.
- Implements <u>evidence-based curriculum on healthy life skills, sexual and reproductive health, mental health and healthy relationships</u> in 13 counties, reaching approximately 1,280 Iowa adolescents.
- Provides funding to seven local agencies, covering 45 counties, which provide access to a broad range of <u>family planning</u> methods and related preventive health services.
- 1st Five partners with primary healthcare providers in 88 counties to ensure quality social, emotional
  and developmental screenings of approximately 137,000 children from birth to age 5 who are seen
  for well-child exams at these practices.
- Provides funding to 24 <u>maternal health agencies</u> to provide services to pregnant and postpartum women with a focus on vulnerable populations.
- Partners with Iowa's Healthiest State Initiative to provide resources, funding and support for promoting nutrition and physical activity through 5-2-1-0 Healthy Choices Count!

- View trends for data in the "What does the data show?" section in the appendices.
- View more data on the <u>IDPH performance measures web page</u>.

## Prevent unintentional injuries and violence among Iowans

#### What does the data show?

Unintentional injury was the leading cause of death for individuals ages 1-44 in 2019.<sup>2</sup>

519 individuals died due to falls in 2019.

Intentional injury (violence) claimed 612 lives in 2019. 528 by suicide and 80 by homicide.<sup>2</sup>

#### What does IDPH do?

- Funds <u>Child Protection Centers</u>. High quality forensic and medical exams and interviews of over 3,195 potential child victims were conducted in a trauma-sensitive environment in SFY2020.
- Contracts with the <u>Iowa Coalition Against Sexual Violence</u> to provide training and technical assistance on sexual violence prevention and to subcontract with local programs to conduct prevention efforts across Iowa.
- Between July 1, 2020 and April 30, 2021, the <u>Public Health Approaches to Violence Against Women Program</u> provided training and technical assistance to 542 healthcare providers and other community professionals in recognizing domestic and sexual violence, and in supporting survivors.
- Maintains the <u>Iowa Brain Injury Registry</u> to connect people who have sustained a brain injury with neuro-resource facilitation services. In 2019, 1,559 traumatic brain injury survivors were notified of neuro-resource facilitation through brain injury outreach efforts.
- Your Life Iowa, a resource for suicide prevention, alcohol, drugs, gambling, mental health, and vaping/e-cigarettes, offers call, text and online support for Iowans who may be suicidal or concerned about someone else. Overall, 2,650 contacts about suicide were made in SFY2O21.
- The <u>IDPH Trauma Program</u> certifies all 118 hospitals in Iowa to ensure optimal care of injured patients, authorizes more than 760 emergency medical service (EMS) programs operating in more than 900 locations across Iowa, and certifies more than 11,000 EMS providers.
- The <u>Iowa Office of the State Medical Examiner</u> performs over 1,100 autopsies and reviews over 5,000 death investigation reports annually.

- View trends for data in the "What does the data show?" section in the appendices.
- View more data on the IDPH performance measures web page.

<sup>&</sup>lt;sup>2</sup> CDC WISQARS

## Control and mitigate the spread of disease in Iowa

#### What does the data show?

Excluding COVID-19, CADE investigated 5,884 disease reports in 2020.

Almost 3 out of 4 Iowa 2-yearolds and 13-to 15-year-olds are up-to-date on all their vaccinations. In 2020, Iowa nearly
met its 90% coverage goal
for two individual vaccine series:
Polio (88.4%) and
Hepatitis B (88.5%).

#### What does IDPH do?

- Identifies and responds to infectious disease threats, such as the <u>Novel Coronavirus (COVID-19)</u> and more than 45 other infectious diseases.
- The <u>Vaccines for Children (VFC) program</u> provides vaccine for approximately 47%, or 362,451 of lowa's children and distributes more than 641,000 doses of vaccine annually to eligible children.
- In SFY2O21, almost \$3 million was distributed to 99 counties for <u>private well water services</u> including water tests, well reconstructions, and well and cistern closures to detect and protect against groundwater contamination.
- Provides medication and case management for more than 1,100 lowans with <u>latent TB infection</u> and 46 cases of <u>TB disease</u> each year on average.
- <u>Disease Intervention Specialists</u> (DIS) work with medical providers and patients to ensure people diagnosed with HIV, syphilis, gonorrhea or chlamydia are connected with needed services. Annually, DIS follow up on more than 21,000 reported diagnoses and work with more than 4,200 people exposed to one or more of these infections.
- The <u>HIV</u> and <u>viral hepatitis C</u> programs fund prevention and testing services for people at risk for HIV or hepatitis C, as well as supportive services and access to treatment for people diagnosed with HIV.
   DIS help people newly diagnosed with HIV learn about the disease, talk to their partners about being exposed and learn how to get into care.

- View trends for data in the "What does the data show?" section in the appendices.
- View more data on the <u>IDPH performance measures web page</u>.

## Prevent and treat addictive conditions among Iowans

#### What does the data show?

More than 22% of Iowa 11th grade students report currently using an electronic vapor product (e.g., e-cigarettes).

More than 1 in 5 lowa adults report binge drinking - the 3rd highest rate in the nation.<sup>3</sup>

More than 3,700 babies born in 2020 had moms who smoked during their pregnancy.4

#### What does IDPH do?

- Ensures that <u>primary substance abuse</u> and <u>problem gambling prevention services</u> are available to
  residents of all 99 Iowa counties by funding the Integrated Provider Network (IPN) to implement
  <u>primary substance abuse prevention services</u> and prevention and education services on the risks
  and responsibilities of gambling.
- Ensures that a full continuum of <u>substance use</u> and <u>gambling disorder</u> assessment, treatment and recovery support services are available to residents of all 99 Iowa counties by funding the IPN to provide counseling for Iowans and their family members with financial need who are impacted by problems related to the use of alcohol, other drugs or gambling.
- <u>Licenses and monitors</u> approximately 100 substance use disorder facilities. Twenty of these facilities are licensed to provide problem gambling treatment.
- Funds <u>Community Partnerships</u> covering counties across lowa to engage in tobacco prevention and control activities at the local level.
- Provides free, effective tobacco cessation coaching for more than 1,300 lowans per year through <u>Quitline lowa</u>, including special programming for pregnant women.
- Your Life Iowa, offers call, text and online support for Iowans who have questions about themselves
  or concerns about others regarding alcohol, drugs, gambling, mental health, suicide, and vaping/ecigarettes. In SFY 2021, more than 5,700 contacts were made with YLI regarding substance use or
  gambling.

- View trends for data in the "What does the data show?" section in the appendices.
- View more data on the <u>IDPH performance measures web page</u>.

<sup>&</sup>lt;sup>3</sup> Behavioral Risk Factor Surveillance System

<sup>&</sup>lt;sup>4</sup> CDC WONDER

## Increase access to health services for Iowans

#### What does the data show?

96.5% of youth under 19 and 90.4% of adults 18-64 had health insurance in 2019. Uninsured **rates** by **county** ranged from **3.7%**to **11.5%** and **7%** to **17.8%** for low-income

Iowans.<sup>5</sup>

Nearly 131,000 Medicaidenrolled youth received a preventive dental service in 2020.6

#### What does IDPH do?

- Operates the <u>I-Smile™</u> program providing oral health services to more than 46,000 lowa children.
- Operates several programs that support <u>rural health and primary care</u> in Iowa including health care infrastructure planning and development, health systems building, workforce recruitment and retention, and addressing barriers that impact access to quality health care.
- Provides funding to <u>lowa's 99 local public health agencies</u> to improve access to health services for those who have no other options to receive care.
- Licenses and enforces practice standards for nearly 150,000 health care professionals through the <u>Bureau of Professional Licensure's</u> 19 boards, the <u>Dental Board</u>, <u>Board of Medicine</u>, <u>Board of Nursing</u>, and <u>Board of Pharmacy</u>.
- Partners with <u>12 regional service areas</u> representing 99 local health departments, 118 hospitals and more than 900 local emergency medical service (EMS) programs on <u>public health and hospital</u> <u>emergency preparedness</u> and <u>EMS system standards</u>.
- Protects against unnecessary radiation exposure by inspecting 142 mammography facilities annually
  and issuing over 4,000 Permits to Practice for operating radiation producing machines or for using
  radiation for medical purposes.

- View trends for data in the "What does the data show?" section in the appendices.
- View more data on the <u>IDPH performance measures web page</u>.

<sup>&</sup>lt;sup>5</sup> Small Area Health Insurance Estimates

<sup>&</sup>lt;sup>6</sup> <u>Iowa Public Health Tracking Portal</u>

## Improve IDPH's organizational performance

#### What does the data show?

Processing time for payments to contractors and vendors averaged 17.7 days in SFY 2021.

Almost 90% of staff agree/strongly agree that IDPH is a good place to work.

About 2 out of 3
employees see a clear
link between their
work and the
department's strategic
plan.

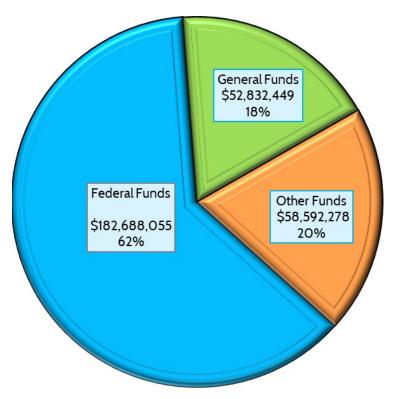
#### What does IDPH do?

- <u>Collects and reports public health data</u> associated with more than 38,000 births, 30,000 deaths and 25,000 marriages/dissolutions that occur in Iowa each year.
- Provides 85,000 <u>certified copies of birth, death and marriage records</u> annually to Iowans and other entitled people to establish eligibility for many benefits, including U.S. citizenship.
- Ensures accurate and timely payment to IDPH contractors. In SFY2O21, IDPH paid over 11,097 bills from 517 contractors that provided services to Iowans in their local communities.
- Healthy Iowans monitors goals for 76 health improvement indicators by characteristics such as gender, race/ethnicity, age, income and disability. The Healthy Iowans planning process engages more than 90 organizations and programs, and all 99 counties to improve Iowa's health.
- Uses a variety of ways to communicate important health messages to lowans, from <u>press releases</u> to social media like <u>Pinterest</u>, <u>Twitter</u>, <u>Facebook</u>, <u>LinkedIn</u> and <u>Instagram</u>.
- The <u>Data Management Program</u> coordinates data and health equity-related activities including the Behavioral Risk Factor Surveillance System (BRFSS), Iowa Youth Risk Behavior Survey, Iowa Youth Survey, research and non-research related data requests, and the <u>Iowa Public Health Tracking</u> Portal.
- More than 129 employees participated in formal <u>quality improvement (QI) adventures</u>, served on the department's QI Council or attended at least one IDPH QI training course in SFY2O21.

- View trends for data in the "What does the data show?" section in the appendices.
- View more data on the IDPH performance measures web page.

## **Budget Summary**

Total expenditures in State Fiscal Year (SFY) 2021 were \$294,112,782. The following chart shows the breakdown for expenditures by funding source:



"Other Funds" refers to fees collected and retained by individual programs or via agreements with other state agencies, grants received from private organizations, wagering funds, and state technology reinvestment funds.

Table 1 shows SFY 2020 and 2021 actual expenditures and estimated 2022 expenditure information for the department as a whole.

Table 1. Iowa Department of Public Health Budget Summary

	SFY2O2O Actual	SFY2O21 Actual	SFY2022 Estimate
State General Fund	\$54,838,862	\$52,832,449	\$56,136,402
Federal funds	\$133,358,582	\$182,688,055	\$554,235,712
Other funds	\$51,511,530	\$58,592,278	\$79,710,349
Total funds	\$239,708,974	\$294,112,782	\$690,082,463
FTEs	443.35	488.29	564.45

Note: The funding increase in SFY2O21 and beyond is related to pandemic response and recovery funding the department has and is anticipated to receive. Total funds and FTEs may not equal sum of individual funding sources due to rounding. SFY 2O22 estimates include FTEs that are authorized by the funding entity, but not necessarily filled and/or budgeted.

## Contact Us

#### **Department Director's Office**

Kelly Garcia, Interim Director, 515-281-5452

- State Board of Health
- Dental Board
- Board of Medicine
- Board of Nursing
- Board of Pharmacy
- Office of the State Medical Examiner
- Center for Acute Disease Epidemiology
- Legislative Communications and Engagement
- Office of Communications

#### **Deputy Director's Office**

Sarah G. Reisetter, Deputy Director, 515-201-0926

- Bureau of Medical Cannabidiol
- Bureau of Policy & Workforce Services
- Bureau of Public Health Performance

#### **Center for Acute Disease Epidemiology**

Ann Garvey, Deputy State Epidemiologist, 515-281-4933

#### Division of Acute Disease Prevention, Emergency Response & Environmental Health

Ken Sharp, Division Director, 515-321-6749

- Bureau of Emergency and Trauma Services
- Bureau of Environmental Health Services
- Bureau of Immunization and TB
- Bureau of Radiological Health

#### **Division of Administration & Professional Licensure**

Sarah G. Reisetter, Deputy Director, 515-201-0926

- Bureau of Finance
- Bureau of Health Statistics
- Bureau of Information Management
- Bureau of Professional Licensure
- Office of Contractual Services

#### **Division of Behavioral Health**

Sarah G. Reisetter, Deputy Director, 515-201-0926

- Bureau of HIV, STD, and Hepatitis
- Bureau of Substance Abuse
- Office of Disability, Injury, and Violence Prevention
- Office of Problem Gambling

## **Contact Us**

#### **Division of Health Promotion & Chronic Disease Prevention**

Sarah G. Reisetter, Deputy Director, 515-201-0926

- Bureau of Chronic Disease Prevention and Management
- Bureau of Family Health
- Bureau of Nutrition and Physical Activity
- Bureau of Oral and Health Delivery Systems

#### **Division of Tobacco Use Prevention & Control**

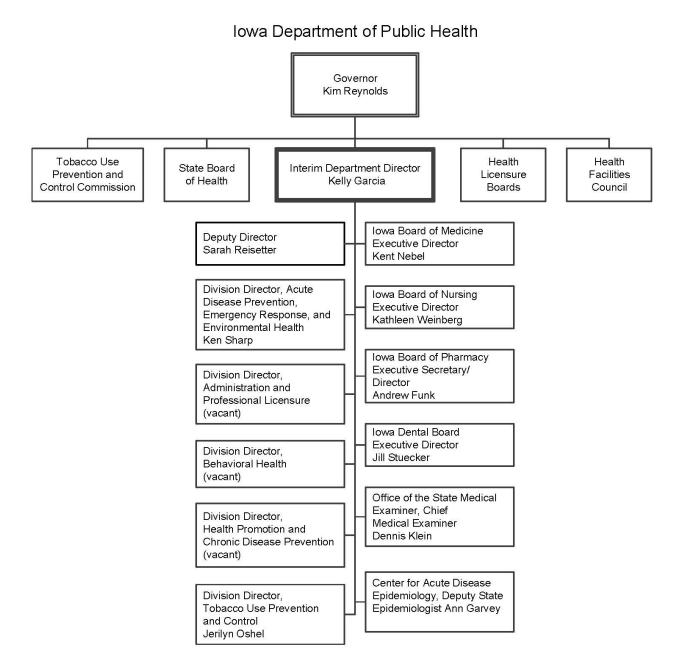
Jerilyn Oshel, Division Director, 515-954-9092

- Support for tobacco control efforts: Community partnerships
- Support for tobacco cessation: Quitline Iowa
- Reduce secondhand smoke exposure: Smokefree Air Act
- Promote youth prevention
- Surveillance, evaluation and statistics

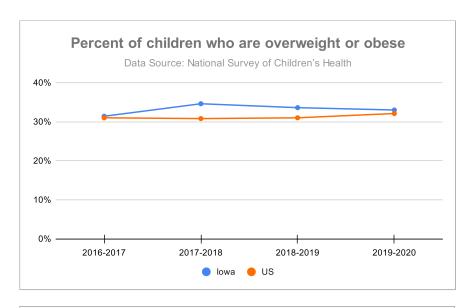
#### Policy Advisor & Legislative Liaison

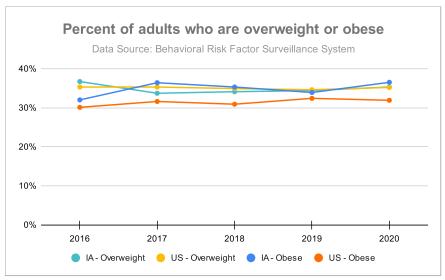
Maddie Wilcox, 515-281-8960

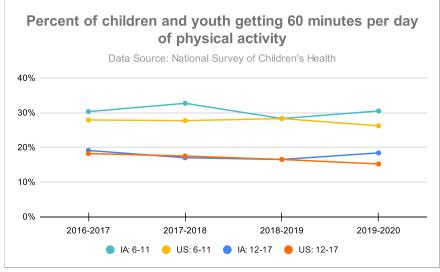
## Organizational Chart

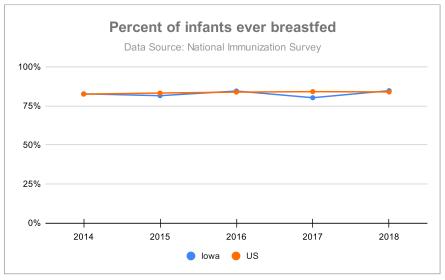


## Increase the number of Iowans who are at a healthy weight

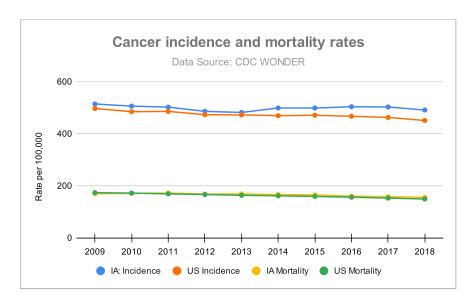


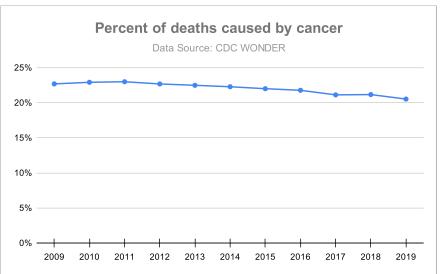


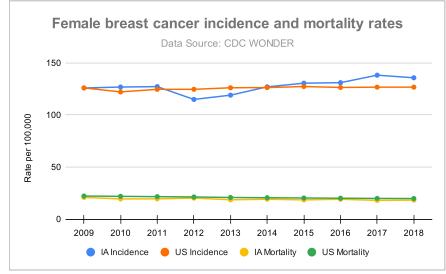


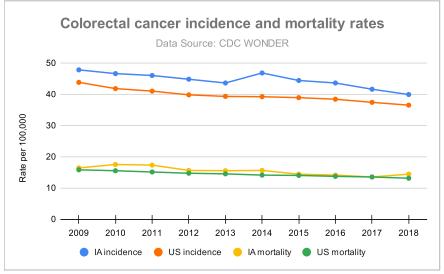


## Reduce the impact of cancer among Iowans

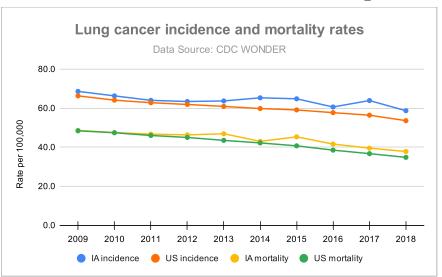




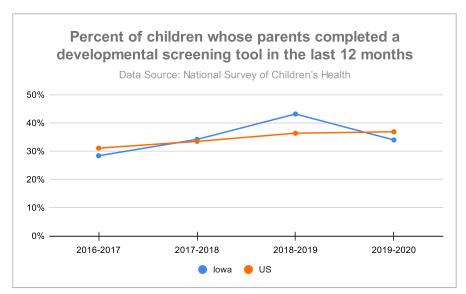


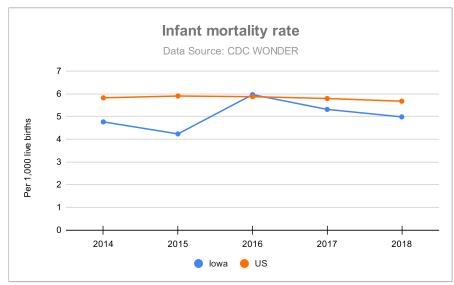


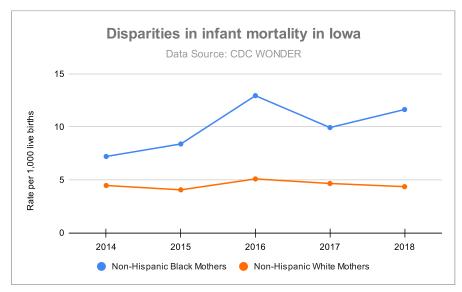
## Reduce the impact of cancer among Iowans

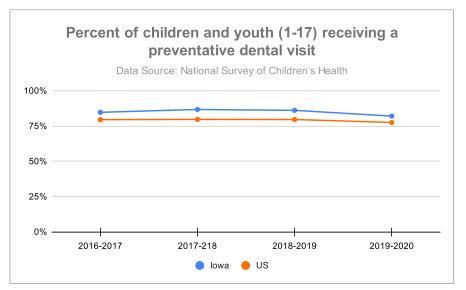


## Improve maternal, infant, child, and family health and well-being in Iowa

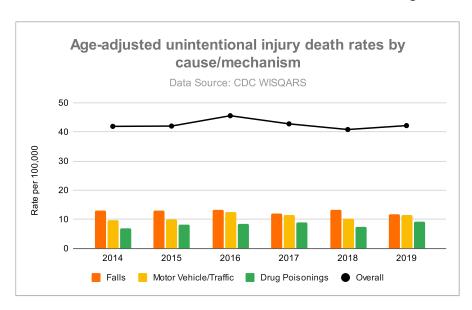


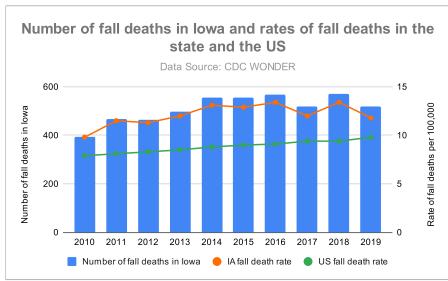


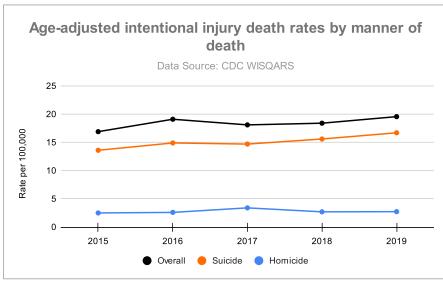




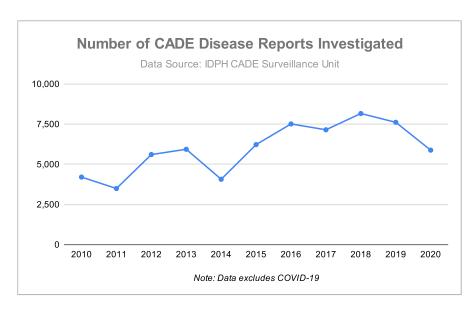
## Prevent unintentional injuries and violence among Iowans

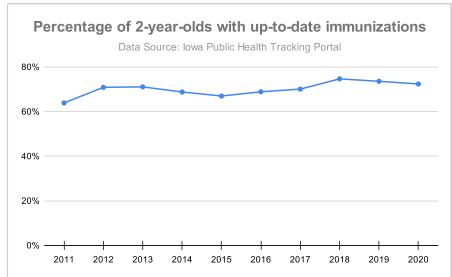


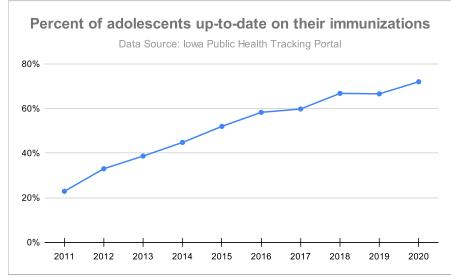


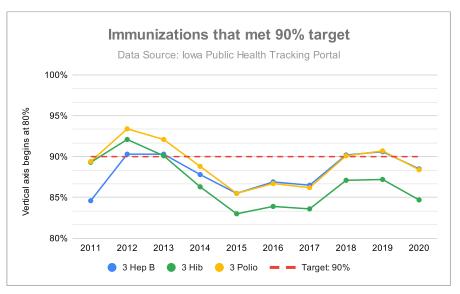


## Control and mitigate the spread of disease in Iowa

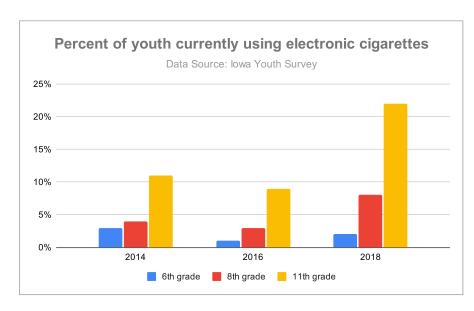


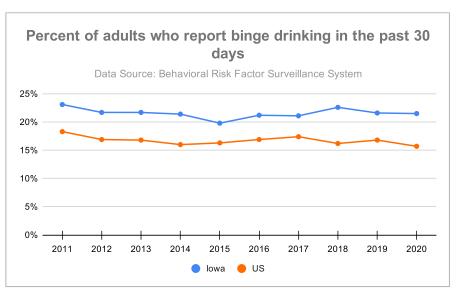


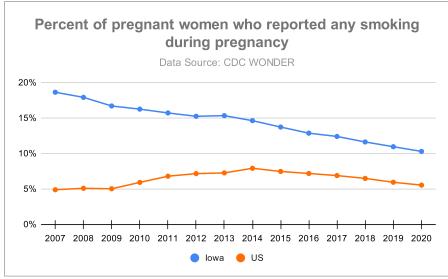




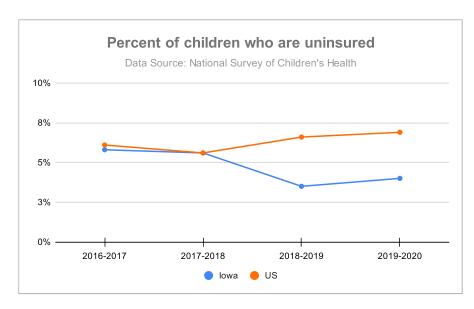
## Prevent and treat addictive conditions among Iowans

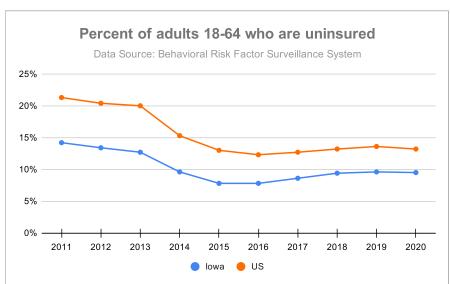


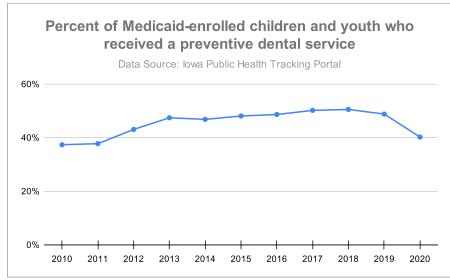




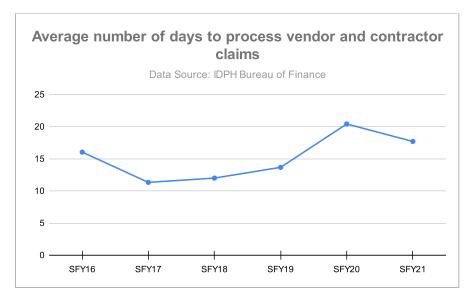
## Increase access to health services for Iowans

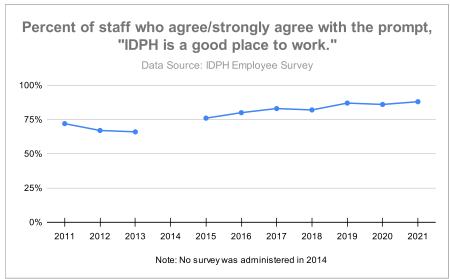


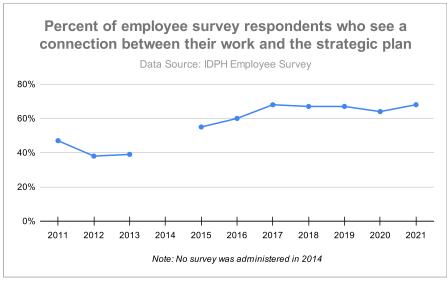




## Improve IDPH's organizational performance







#### **AGENCY PERFORMANCE PLAN RESULTS**

#### FY 2021

Name of Agency: Iowa Department of Public Health

**Agency Mission:** Protecting and Improving the Health of Iowans

Co	Core Function: Health				
Per	formance Measure (Outcome)	Performance Target	Performance Actual	Performance Comments & Analysis	
1.	Percent of Iowa adults who are obese	35.0%	33.9% (2019)	What occurred: Target met  Data source: Behavioral Risk Factor Surveillance System (BRFSS)	
2.	Percent of lowa adults who are overweight	34.0%	34.4% (2019)	What occurred: Target not met  Data source: Behavioral Risk Factor Surveillance System (BRFSS)	
3.	Percent of Iowa youth (10-17 years old) who are obese or overweight	34.0%	33.6% (2018-2019)	What occurred: Target met  Data source: National Survey of Children's Health	
4.	Age-adjusted cancer incidence rate (per 100,000 lowans)	465.0	479.0 (2017)	What occurred: Target not met  Data source: CDC's WONDER	
5.	Age-adjusted cancer death rate (per 100,000 lowans)	153.0	150.9 (2019)	What occurred: Target met  Data source: CDC's WONDER	
6.	Age-adjusted death rate due to intentional injury (per 100,000 lowans)	17.2	19.6 (2019)	What occurred: Target not met  Data source: CDC's WISQARS™	
7.	Age-adjusted death rate due to unintentional injury (per 100,000 lowans)	39.0	42.2 (2019)	What occurred: Target not met  Data source: CDC's WISQARS™	
8.	Age-adjusted rate of hospitalization due to injury (per 100,000 lowans)	246.5	288.9 (2019)	What occurred: Target not met  Data source: Office of Disability, Injury &  Violence Prevention	
9.	Percent of Iowa 2-year-olds fully immunized (4-3-1-3-3-1-4)	90.0%	75.0% (2020)	What occurred: Target not met  Data source: Iowa Public Health Tracking Portal	
10.	Percent of lowa adolescents (13-15 years old) fully immunized	90.0%	89.3% (2020)	What occurred: Target not met  Data source: Iowa Public Health Tracking Portal	
11.	Births rate among females ages 15 to 17 (per 1,000 females ages 15 to 17)	6.4	5.1 (2019)	What occurred: Target met  Data source: CDC's WONDER	

12.	Infant mortality rate among lowa babies	4.2	4.98 (2018)	What occurred: Target not met  Data source: CDC's WONDER
13.	Percent of Iowa babies breastfeeding at 12 months	42.6%	30.4% (2018)	What occurred: Target not met  Data source: Behavioral Risk Factor Surveillance System (BRFSS)
14.	Percent of Iowa children (9-35 months old) participating in a developmental screening	35.0%	43.2% (2018-2019)	What occurred: Target met  Data source: National Survey of Children's Health
15.	Percent of lowa children (1-17 years old) receiving a preventative dental visit	87.0%	86.1% (2018-2019)	What occurred: Target not met  Data source: National Survey of Children's Health
16.	Prevalence of substance use disorders among lowa adults	7.7%	8.1% (2018-2019)	What occurred: Target not met  Data source: National Survey on Drug Use and Health
17.	Prevalence of substance use disorders among lowa youth (12-17)	4.1%	5.1% (2018-2019)	What occurred: Target not met  Data source: National Survey on Drug Use and Health

#### Service, Product or Activity:

		Performance	Performance	
Per	formance Measure (Outcome)	Target	Actual	Performance Comments & Analysis
		raiget	Actual	What occurred: Target not met
1.	Percent of Iowa adults eating	/	59.6%	What occarred ranger not met
	at least one fruit each day	65%	(2019)	Data source: Behavioral Risk Factor
				Surveillance System (BRFSS)
2.	Percent of Iowa adults eating			What occurred: Target not met
	at least one vegetable each	81%	77.3%	
	day		(2019)	Data source: Behavioral Risk Factor
	·			Surveillance System (BRFSS)
3.	Percent of Iowa youth in	22 52/	82.0%	What occurred: Target not met
	grades 6, 8 and 11 eating at	82.5%	(2018)	Data assumed laws Variable Commen
	least one fruit each day			Data source: Iowa Youth Survey
4.	Percent of lowa youth in	76 50/	76.0%	What occurred: Target not met
	grades 6, 8 and 11 eating at	76.5%	(2018)	Data course: Jowa Vouth Survey
	least one vegetable each day			Data source: Iowa Youth Survey
5.	Percent of Iowa adults getting		48.3%	What occurred: Target not met
	the recommended amount of	51%	(2019)	Data source: Behavioral Risk Factor
	physical activity		(2019)	Surveillance System (BRFSS)
6.	Percent of Iowa 6-11 year			What occurred: Target not met
Ŭ.	olds getting the		31%	The state of the s
	recommended amount of	33%	(2019)	Data source: National Survey of Children's
	physical activity		,,	Health
7.	Percent of Iowa 12-17 year	250/	21%	What occurred: Target not met
	olds getting the	25%	(2019)	

	recommended amount of physical activity			Data source: National Survey of Children's Health
8.	Age-adjusted coronary heart disease (CHD) death rate (per 100,000 lowans)	100.0	101.5 (2019)	What occurred: Target not met  Data source: CDC's WONDER
9.	Age-adjusted stroke death rate (per 100,000 lowans)	31.0	32.1 (2019)	What occurred: Target not met  Data source: CDC's WONDER

Service, Product or Activity: Increase the number of lowans who are at a healthy weight

Pei	rformance Measure (Outcome)	Performance Target	Performance Actual	Performance Comments & Analysis
1.	Age-adjusted breast cancer incidence rate (per 100,000 females)	126.5	129 (2017)	What occurred: Target not met  Data source: CDC's WONDER
2.	Age-adjusted breast cancer mortality rate (per 100,000 females)	18.0	18.2 (2019)	What occurred: Target not met  Data source: CDC's WONDER
3.	Age-adjusted colorectal cancer incidence rate (per 100,000 lowans)	42.5	44 (2017)	What occurred: Target not met  Data source: CDC's WONDER
4.	Age-adjusted colorectal cancer mortality rate (per 100,000 lowans)	14.0	13.6 (2019)	What occurred: Target met  Data source: CDC's WONDER
5.	Age-adjusted lung cancer incidence rate (per 100,000 lowans)	58.0	63.0 (2017)	What occurred: Target not met  Data source: CDC's WONDER
6.	Age-adjusted lung cancer mortality rate (per 100,000 lowans)	37.5	36.0 (2019)	What occurred: Target met  Data source: CDC's WONDER

**Service, Product or Activity:** Reduce the impact of cancer among lowans

Pei	formance Measure (Outcome)	Performance Target	Performance Actual	Performance Comments & Analysis
1.	Age-adjusted death rate due to suicide (per 100,000 lowans)	13.4	16.7 (2019)	What occurred: Target not met  Data source: CDC's WISQARS™
2.	Age-adjusted death rate due to falls (per 100,000 lowans)	11.0	11.9 (2019)	What occurred: Target not met  Data source: CDC's WISQARS™
3.	Age-adjusted rate of hospitalization due to falls (per 100,000 lowans)	204.1	228.6 (2019)	What occurred: Target not met  Data source: Office of Disability, Injury  & Violence Prevention
4.	Age-adjusted death rate due to drug poisonings (per 100,000 lowans)	9.1	11.5 (2019)	What occurred: Target not met  Data source: CDC's WISQARS™
5.	Age-adjusted rate of hospitalization due to drug poisonings (per 100,000 lowans)	19.6	17.1 (2019)	What occurred: Target met  Data source: Office of Disability, Injury &  Violence Prevention,

			T			
6.	Percent of autopsy reports		00.70/	What occurred: Target met		
	completed within 90 days	90.0%	90.7% (2019)	Data source: Iowa Office of the State		
	from date of death.		(2013)	Medical Examiner		
Ser	vice, Product or Activity: Preven	t unintentional i	njuries & violen			
	•		-			
Per	formance Measure (Outcome)	Performance Target	Performance Actual	Performance Comments & Analysis		
		Target	Actual	What occurred: Target not met		
1.	Percent of adolescents (13-	00.00/	59.4%	What occurred ranger not met		
	15) receiving the HPV vaccination	80.0%	(2020)	Data source: Iowa Public Health Tracking		
				Portal		
2.	Percent of Title X female			What occurred: Target not met		
	clients (ages 15-24) who	CO 00/	58%			
	received a chlamydia screening in the past 12	60.0%	(2019)	Data source: Title X Family Planning Annual		
	months			Report		
3.	Percent of persons who			What accurred Target not mat		
	received an AIDS diagnosis		24.0%	What occurred: Target not met		
	within 3 months of initial HIV	20.0%	(2020)	Data source: Bureau of HIV, STD, and		
	diagnosis (late diagnoses of		(====)	Hepatitis		
	HIV infection)			What occurred: Target not met		
4.	Percent of Iowans living with	_		what occurred. Target not met		
	HIV who had a suppressed	90%	79% (2020)	Data source: Bureau of HIV, STD, and		
	viral load at last test			Hepatitis		
				What occurred: Target met		
5.	Number of lowans under 40	400	355 (2019)	Data assuran Burras af IIIV CTD and		
	with Hepatitis C			Data source: Bureau of HIV, STD, and Hepatitis		
_				What occurred: Target not met		
6.	Percent of gonorrhea cases	95.0%	86.0%			
	that are treated according to CDC recommendations	95.0%	(2019)	Data source: Bureau of HIV, STD, and		
				Hepatitis		
7.	Percent of local public health		97.30/	What occurred: Target not met		
	disease investigations evaluated for completeness	90.0%	87.2% (2019)	Data source: Center for Acute Disease		
	within 5 days		(2013)	Epidemiology		
0	•			What occurred: Target not met		
8.	Percent of TB patients who complete treatment in 12	95.0%	94%			
	months	33.070	(2019)	Data source: Bureau of HIV, STD, and		
0				Hepatitis What accurred: Target not mot		
9.	Percent of children with an elevated blood lead level		70.7%	What occurred: Target not met		
	retested within 84 days of the	100%	(2020)	Data source: Bureau of Environmental		
	initial test			Health Services		
Ser	Service, Product or Activity: Control and mitigate the spread of disease in Iowa					
Per	formance Measure (Outcome)	Performance	Performance	Performance Comments & Analysis		
1.	Percent of Title X clients	Target	<b>Actual</b> 78.1%	What occurred: Target met		
1.	receiving a most or	75%	(2019)	windt occurred. Target met		
		<u> </u>	, <i>-</i> ,	<u>l</u>		

	moderately effective contraceptive method			Data source: Title X Family Planning Annual Report
2.	Percent of Title X client visits that include Reproductive Life Planning (One Key Question)	65%	56% (2019)	What occurred: Target not met  Data source: Title X Family Planning Annual Report
3.	Percent of women served in the maternal health program who report a medical home	93%	95.2% (2020)	What occurred: Target met  Data source: Bureau of Family Health
4.	Percent of Iowa babies breastfeeding at birth	85%	84.7% (2018 birth year)	What occurred: Target not met  Data source: National Immunization Survey
5.	Percent of lowa babies breastfeeding at 3 months of age	59%	48.6% (2018 birth year)	What occurred: Target not met  Data source: National Immunization Survey
6.	Percent of lowa babies breastfeeding at 6 months of age	62%	53.6% (2018 birth year)	What occurred: Target not met  Data source: National Immunization Survey
7.	Percent of children served in Child Health programs who report a medical home	87.0%	83.0% (2020)	What occurred: Target not met  Data source: Bureau of Family Health
8.	Percent of 1st Five practices doing screening for clients ages 0-5 years old	100%	80.7% (2020)	What occurred: Target not met  Data source: Bureau of Family Health
9.	Percent of Medicaid-enrolled children, ages 0-12 years that receive any dental service	71.0%	47.35% (2020)	What occurred: Target not met  Data source: Iowa Tracking Portal
10.	Percent of infants who did not pass their hearing screen at birth diagnosed with a hearing loss no later than 3 months of age	75%	70.9% (2019)	What occurred: Target not met  Data source: Bureau of Family Health
11.	Percent of newborn screening specimens that are received at SHL within 65 hours of birth	95%	93.8% (2020)	What occurred: Target not met  Data source: Bureau of Family Health

**Service, Product or Activity:** Improve the health and well-being of women, infants, children and families in lowa.

Pei	rformance Measure (Outcome)	Performance Target	Performance Actual	Performance Comments & Analysis
1.	Percent of Iowa adults who are current smokers	16.0%	16.6% (2018)	What occurred: Target not met  Data source: Behavioral Risk Factor Surveillance System
2.	Percent of lowa 6th, 8th & 11th grade students who are currently using any type of tobacco product	11.0%	11.4% (2018)	What occurred: Target not met  Data source: Iowa Youth Survey

3.	Percent of Iowa adults who binge drink	19.1%	21.6% (2019)	What occurred: Target not met  Data source: Iowa Public Health Tracking Portal
4.	Percent of lowa youth (6th, 8th and 11th graders) who use alcohol	8.5%	9.6% (2018)	What occurred: Target not met  Data source: Iowa Youth Survey
5.	Percent of new moms reporting smoking during pregnancy	11.0%	10.9% (2019)	What occurred: Target met  Data source: CDC's WONDER

Service, Product or Activity: Prevent & Treat Addictive Conditions among Iowans

Per	formance Measure (Outcome)	Performance Target	Performance Actual	Performance Comments & Analysis
1.	Percent of lowans under 65 who are uninsured	5%	5.7% (2019)	What occurred: Target not met  Data source: Small Area Health Insurance Estimates
2.	Bureau of Professional Licensure: Percent of license renewals completed online	90%	94.4% (2020)	What occurred: Target met  Data source: Bureau of Professional  Licensure
3.	Bureau of Professional Licensure: Percent of new licensees who are satisfied with the licensing process	80%	65.5% (2020)	What occurred: Target not met  Data source: Bureau of Professional Licensure
4.	Percent births registered in 7 days	90%	82.3% (2020)	What occurred: Target not met  Data source: Bureau of Health Statistics
5.	Percent of deaths registered within 15 days	85%	83.8% (2020)	What occurred: Target not met  Data source: Bureau of Health Statistics

Service, Product or Activity: Increase Access to Health Services

**Core Function:** Resource Management

Performance Measure (Outcome)		Performance Target	Performance Actual	Performance Comments & Analysis
1.	Percent of employees rating organizational performance positively	73.0%	71.9% (2021)	What occurred: Target not met  Data source: Bureau of Public Health Performance
2.	Percent of employees who agree that there is a connection between their work and the strategic plan	70.0%	68.0% (2021)	What occurred: Target not met  Data source: Bureau of Public Health Performance
3.	Average number of days for processing for contractor/vendor claims	14 days	19.9 days (2019)	What occurred: Target not met  Data source: Bureau of Finance
4.	Percent of IDPH staff with exposure to quality improvement	40.0%	30.6% (2020)	What occurred: Target not met  Data source: Bureau of Public Health Performance

5.	Employees agree that IDPH had the right people with the right skills	70.0%	62.3% (2021)	What occurred: Target not met  Data source: Bureau of Public Health Performance			
6.	Percent of IDPH staff who attend at least 1 in-house training	70.0%	60.0% (2020)	What occurred: Target not met  Data source: Bureau of Public Health Performance			
Ser	Service, Product or Activity: Improve operational effectiveness and efficiency and workforce development						